CITY OF MOSIER small enough to make a difference

CITY COUNCIL MEETING

Wednesday June 23, 2021, 6:30 P.M.

City of Mosier Wasco County is inviting you to a scheduled Zoom meeting.

City of Mosier Wasco County is inviting you to a scheduled Zoom meeting.

Topic: City of Mosier City Council Meeting

https://us02web.zoom.us/j/84601793321?pwd=NW9aK3YzUUJhOU1aSzRraGtia1VpZz09

Meeting ID: 846 0179 3321

Passcode: 404305

Dial by your location

+1 346 248 7799 US (Houston)

Meeting ID: 846 0179 3321

Passcode: 404305

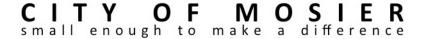
Find your local number: https://us02web.zoom.us/u/keEiASn86W

AGENDA

I	6:30 pm	Call to Order/Roll Call – Mayor Burns	
П	6:32	Agenda corrections or additions	
111	6:35 pm	Business from the Audience - This is for Mosier residents and anyone else to express concerns, needs, or opportunities. Please keep your comments succinct and under two minutes. You may bring in written materials for Committee and Staff to review. The Facilitator can assign the issue to a future Committee, or to an appropriate staff member. Please realize that we cannot always offer a response immediately but will give the matter due consideration. We encourage the participation of all stakeholders in our community.	5 mins
IV	6:40 pm	Approval of: 06/09/21, 05/11/2021, 05/12/2021 - Mtg Minutes	5 mins
٧		BUSINESS	
1.	6:45 pm	Adopt Budget as Corrected	5 min
1.a	6:50	Adopt Budget Resolution and Tax Ordinance	5 min
2.	6:55 pm	Update on Rock Creek Park Gate – Witt Anderson	05 mins
3.	7:00 pm	Mosier Center Update – Mayor Burns	10 mins
4.	7:10 pm	Budget Performance – Jayme Bennett	10 mins
5.	7:20 pm	Rafting – All	15 mins
6.	7:35 pm	ANNOUNCEMENTS	5 mins
7.	7:40 pm	ADJOURN	



Fiscal Year 2021/2022 Draft Budget June 2021



Mosier City Budget Process Participants

Mayor and City Council

Arlene Burns, Mayor

Witt Anderson, Council President

Peny Wallace, Council Member

Charlie Cannon, Council Member

Acasia Berry, Council Member

Greg Valitchka, Council Member

Ron Wright, Council Member

Budget Committee Members

Robb Severdia

Andrea Rogers

Marc Berry

Susan Froelich

City Staff

Colleen Coleman, City Manager/Budget Officer

Jayme Bennett, City Recorder/Finance Officer



Mosier Facts

City Statistics		Climate	
Incorporated	1914	Annual Rainfall	30 inches
Area	410 Acres	Annual Snowfall	32 inches
Population (as of July 1, 2019)	470	Precipitation Days	126
Males	44.1%	Sunny Days	176
Females	55.9%	Average High (July)	81 F
Race:		Average Low (January)	28 F
White	65.5 %	Elevation (average)	205 feet
Hispanic or Latino	34.5%	Educational Institut	ions
Median Age	45.4	North Wasco County School	ol District
Residents Graduated from high school or higher	91.2%	Mosier Community Scho	ool K-8
Residents with Bachelor's degree or higher	22.3%	High School	
Average household size	2.2 persons	The Dalles High Scho	ool
Median household income	\$54,375	Colleges	

Columbia Gorge Community College

A public meeting of the City of Mosier will be held on Wednesday, June 23rd, 2021 at 6:30 pm online at: https://us02web.zoom.us/j/89695027102?pwd=YVp6U2JqUTF1VUxGYTVHTWZtYWJaQT09

1-312-626-6799 Meeting ID: 896 9502 7102 Passcode: 782756

The purpose of this meeting is to discuss the budget for the fiscal year beginning July 1, 2021 as approved by the Mosier Budget Committee. A summary of the budget is presented below. A copy of the budget may be inspected or obtained at Mosier City Hall, by calling 541-490-7411. This budget is for an annual budget period. This budget was prepared on a

Contact: Colleen Coleman Telephone: (541) 490-9758 Email: colleen.coleman@cityofmosier.com

FINANC	IAL SUMMARY - RESOURCES		
TOTAL OF ALL FUNDS	Actual Amount	Adopted Budget	Approved Budget
	2019-2020	This Year 220-21	Next Year 2021-2022
Beginning Fund Balance/Net Working Capital	2,106,249	1,846,927	1,205,829
Fees, Licenses, Permits, Fines, Assessments & Other Service Charges	640,245	678,300	1,099,000
Federal, State and all Other Grants, Gifts, Allocations and Donations	1,295,340	721,511	3,655,462
Revenue from Bonds and Other Debt	770,000	763,000	763,000
Interfund Transfers / Internal Service Reimbursements	(549,000)		
All Other Resources Except Current Year Property Taxes			
Current Year Property Taxes Estimated to be Received	69,900	81,000	89,000
Total Resources	4,332,734	4,090,738	6,812,291

FINANCIAL SUMMARY - REQUIREMENTS BY OBJECT CLASSIFICATION						
Personnel Services	235,238	186,397	202,290			
Materials and Services	306,485	459,205	523,000			
Capital Outlay	3,215,290	1,557,149	2,687,000			
Debt Service	205,490	212,490	212,500			
Interfund Transfer from General Fund to Joint Use Facility Fund	(549,000)					
Contingencies	129,000	96,000	52,000			
Unappropriated Ending Balance and Reserved for Future Expenditure	790,231	1,579,497	3,134,701			
Total Requirements	4,332,734	4,090,738	6,812,291			

FINANCIAL SUMMARY - REQUIREMENTS AND FULL-TIME EQUIVALENT EMPLOYEES (FTE) BY ORGANIZATIONAL UNIT OR PROGRAM *						
Name of Organizational Unit or Program FTE for that unit or program						
General	984,215	503,303	1,130,636			
FTE	1.00	1.00	1.50			
Water	1,963,289	1,887,984	1,918,522			
FTE	0.75	0.50	0.25			
Sewer	649,461	671,000	622,416			
FTE	0.75	0.25	0.25			
Streets	141,400	117,400	321,087			
FTE	0.25	0.25	0.00			
Stormwater	59,369	40,051	30,157			
FTE	0	0.25	0.00			
Joint Use Facility (Mosier Center) JUF Fund	1,084,000	871,000	2,789,473			
FTE	0	0.25	0.50			
InterFund Transfer from General to JUF Fund	(549,000)					
FTE	0	0	0			
Total Requirements	4,332,734	4,090,738	6,812,291			
Total FTE	2.75	2.5	2.5			

STATEMENT OF CHANGES IN ACTIVITIES and SOURCES OF FINANCING *

1) Again this year, the City is the fiscal sponsor of the proposed Joint Use Facility "Mosier Center" which contributes to a large beginning fund balance. 2) Also, the City's water systems updgrate project, funded by USDA includes a new emergency source well, new eastside pump station and new telemetry and is shown as 55% loan and 45% grant in the appropriate categories above.

	Rate or Amount Imposed	Rate or Amount Imposed	Rate or Amount Approved
	2019-20	This Year 2020-21	Next Year 2021-22
Permanent Rate Levy (rate limit 1.4128 per \$1,000)	1.4128	1.4128	1.4128
Local Option Levy			
Levy For General Obligation Bonds			

	STATEMENT OF INDEBTEDNESS	
LONG TERM DEBT	Estimated Debt Outstanding	Estimated Debt Authorized, But
	on July 1.	Not Incurred on July 1
General Obligation Bonds		
Other Bonds		\$763,000
Other Borrowings	\$1,750,000	\$1,032,925
Total	\$1,750,000	\$1,765,925

^{*} If more space is needed to complete any section of this form, insert lines (rows) on this sheet. You may delete blank lines. 150-504-073-2 (Rev. 02-14)

City of Mosier FY 2021/22 Budget Process

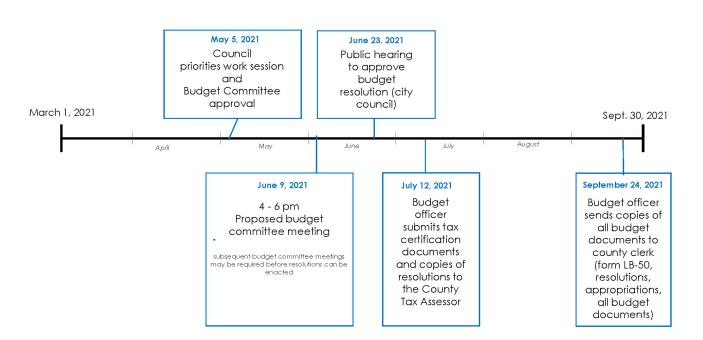
The intent of this document is to provide residents and other interested parties with a simple overview of the adopted City of Mosier Budget.

The City of Mosier operates on a fiscal year from July 1 - June 30. This proposed budget reflects FY 21/22, and thus July 1, 2021 - June 30, 2022.

Anyone may obtain more detailed budget information and copy of the City's official budget documents from City Hall or online at www.cityofmosier.com/budget. If you have specific questions, please contact the city manager at (541) 490-9758.

BUDGET TIMELINE

City of Mosier 2021/2022 Fiscal Year



CITY OF MOSIER small enough to make a difference

FY 2021/22 Budget Message

As presented to the budget committee on June 9, 2021

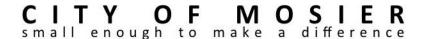
Enclosed is the recommended FY 2021/22 budget for review and consideration at the annual budget committee meeting. The proposed budget continues to follow the goals outlined in the February 2018 City of Mosier Strategic Plan developed by the City Council and the public. Spending and reserve are allocated to stabilize and enhance the City's financial and physical operations, with significant focus on secure staffing and public infrastructure projects for a tiny town with the clear intent to grow sustainably into a small, well planned, vibrant community.

Highlights of Prior Year Accomplishments

- Website update with new city seal
- New eastside pump station design and construction bid complete. Construction begins July 1, 2021.
- New emergency well location, property easement documentation and interim financing complete. Environmental permitting and well design to begin July 1, 2021.
- Hood River Utility Billing IGA, transfer of Mosier files and cross training for all staff
- EV Charging Station Grant Award of \$215,000 for two fast chargers and a solar bike charger
- Mosier Center Plaza and Bike Hub Grant award of \$750,000
- UPRR Site Restoration Settlement negotiation and award of \$1.3 million to be spent on both restoration of the derailment site and the new Mosier Community Center
- Jacobs Engineering successful first year of water operations
- New bookkeeper certified in public finance

Get it in the Ground

As in FY 2020/21, this coming year will be focused on implementing capital projects that have been planned over the past 20 years and outlined in the City's 2018 Strategic Plan. We are committed to ensuring successful implementation of robust public infrastructure,

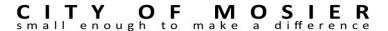


resilient social and ecological systems, and a strong local economy, while also protecting Mosier's historic small-town character. Projects to be constructed Summer/Fall 2021 include:

- West Gateway ODOT Rock Ck Rd. realignment and first portion of the Slo Mo Plan
- North sidewalk along 3rd Avenue between the Post Office and Washington Street
- New Water System Eastside Pump Station

Summer/Fall 2022

- Mosier Center Plaza and Hub along Hwy 30
- Rock Creek Site Restoration with native plantings, pathway, parking and possible restroom at derailment site



GENERAL FUND

PURPOSE

The purpose of the General Fund is to serve the general operating budget for the City of Mosier. The fund includes general administrative expenses, parks and Park SDCs, Municipal Court, and Cemeteries.

PRIOR YEAR ACTIVITIES

Mosier Hub Project - The Oregon Parks and Recreation (OPRD) grant for \$51,340 was set aside during FY 2019/20 as it was found by the project engineer to be an inadequate budget to build the Hub due to the 3-sided slope of the site. In lieu of using the funds to finalize construction plans, City Manager communicated the issue to OPRD and was encouraged to apply for a large grant with a new plan forward and scope of work. The large OPRD grant application, afforded the City Manager, City Planner and Minarik Architects the ability to combine the Mosier Center Plaza with the Hub project, for a total grant of \$750,000 and project cost of \$979,000, using matching funds from the appraisal of the UPRR property awarded in the Team Mosier Settlement. The grant was awarded to the City in FY 20/21. Design and construction will begin this fiscal year (21/22).

UPRR Site Acquisition and Joint Use Facility - Fiscal year 2020/21 brought a pandemic to the world, slowing down fundraising activity on the Mosier Center at the beginning of the year. However, as the year progressed, City staff, the Mayor and President of Council all participated in active fundraising with Jill Burnette, the project's capital campaign manager. The OPRD grant mentioned above will cover \$450,000 of site work costs for the new facility. In addition, Mayor Burns, Councilor Anderson and city staff spent the last half of the fiscal year negotiating a cash settlement with UPRR in lieu of construction of the Site Restoration Agreement signed during the Team Mosier settlement. Negotiations successfully brought in \$1.3 Million--approved by Council to be used for both the derailment site restoration and the new Mosier Center.

PROPOSED PROGRESS FY 2021/22

Continuing through 2022, the City's General Fund will focus on bringing the Comprehensive Land Use Plan and Zoning Ordinances up to date to reflect Council's 2018 Strategic Plan initiatives. This effort requires a significant commitment of funds for legal, land use planning and engineering services as well as League of Oregon Cities Council and Staff Training workshops. In the FY 21/22 budget, City officials will tackle the following parts of this effort:

- 1. Continued efforts toward sustainability
- 2. Ordinance updates to match the City Charter management framework.
- 3. New Tree Stewardship Ordinance
- 4. Ordinance and Comprehensive Plan updates to regulate short term rentals and practical long term solutions for affordable housing city-wide.
- 5. FEMA Hazard Mitigation Plan to provide eligibility for federal assistance to mitigate damage from fire and natural hazards
- 6. General Fund Capital Projects to go through Design and Public Review include Rock Creek Derailment Site Restoration and Mosier Center Plaza and Hub

RESOURCES

General Fund

CITY OF MOSIER

(Name of Municipal Corporation)

	Historical Data						Budget for	Next Year	П
	Actual First Preceding Year 2019-20	First Preceding Year 2019-20	Adopted Budget This Year Year 2020-21		RESOURCE DESCRIPTION	Proposed By Budget Officer	Approved By Budget Committee	Adopted By Governing Body	
1	176,910	750,050	250,492	1	Available cash on hand* (cash basis) or	177,586	177,586		1
2				2	Net working capital (accrual basis)		-		2
3	-			3	Previously levied taxes estimated to be received		-		3
4	8,000	10,000	8,000	4	Interest		-		4
5	-			5	Transferred IN, from other funds		-		5
6				6	OTHER RESOURCES		-		6
7	570	570	480	7	CIGARETTE Tax	450	450		7
8	7,800	7,300	7,300	8	OLCC Tax	7,500	7,500		8
9	6,000	5,435	3,900	9	STATE REVENUE SHARING	4,000	4,000		9
10		5,000		10	ARRA COVID-19 STATE MUNICIPAL GRANT	103,000	103,000		10
11	1,000	1,000	1,000	11	DEPT LAND CONS & DEV	1,000	1,000		11
12	35,000	35,000	35,000	12	FRANCHISE FEES	36,000	36,000		12
13	650	1,300	1,000	13	MARIJUANA REVENUE	1,300	1,300		13
14	20	20	20	14	LIQUOR LICENSE	20	20		14
15	15,000	12,000	15,000	15	LAND USE FEES and COST RECOVERY	60,000	60,000		15
16	-			16	PHOTOCOPIES		-		16
17	2,000	2,000	2,000	17	MISC REVENUES	1,000	1,000		17
18	-			18	FEMA HAZARD MITIGATION GRANT	40,200	40,200		18
19	4,000	4,000	4,000	19	ROCK CREEK PARKING	6,000	6,000		19
20	12,000	12,000	,		CONNECTION FEES - PARK SDC	5,980	5,980		20
21	1,300	1,800	,		CEMETERY PLOTS	1,200	1,200		21
22	500	500	400	22	CEMETERY INTERMENTS	400	400		22
23	51,340	66,340	79,511		OPRD PLAZA AND HUB GRANT (half total)	375,000	375,000		23
24	49,000	(49,000)		24	WASCO COUNTY OPRD GRANT MATCH	15,000	15,000		24
25				25	UPRR SITE RESTORATION FUNDS	200,000	200,000		25
26					CEMETERY ENDOWMENT FUNDS	6,000	6,000		26
27	500,000	(500,000)			See Transfer LB 30 (to JUF)		-		27
28				28			-		28
29	871,090	365,315	422,303	29	Total resources, except taxes to be levied	1,041,636	1,041,636	-	29
30	65,000	69,900			Taxes estimated to be received	89,000	89,000		30
31				31	Taxes collected in year levied				31
32	936,090	435,215	503,303	32	TOTAL RESOURCES	1,130,636	1,130,636	-	32

150-504-020 (rev 10-16)

 $\hbox{*The balance of cash, cash equivalents and investments in the fund at the beginning of the budget year}$

FORM LB-30

ALLOCATED TO AN ORGANIZATIONAL UNIT OR PROGRAM & ACTIVITY

General Fund

City of Mosier

		Historical Data					D 1 16 N 17	
	Act	tual	Adopted Budget	1	REQUIREMENTS FOR:		Budget for Next Year	
	Second Preceding	First Preceding	This Year		Administration	Proposed By	Approved By	Adopted By
	Year 2018-19	Year 2019-20	Year 2020-21			Budget Officer	Budget Committee	Governing Body
1				1	PERSONNEL SERVICES			
2	5,791	5,791	11,906	2	City Recorder	34,052	34,052	2
3	1,911	1,911	2,085	3	Maintenance	1,668	1,668	3
4	7,020	7,020	7,042	4	Employee Benefits	11,695	11,695	4
5	11,359	11,359	23,355	5	City Manager	32,385	32,385	5
6				6				6
7				7				7
8	26,081	26,081	44,388	8	TOTAL PERSONNEL SERVICES	79,800	79,800	- 8
9				9				9
10				10	MATERIALS AND SERVICES			
11	750	300	300	11	Electricity	300	300	11
12	870	850	850	12	Beautification/Art/Lighting/Signs	850	850	12
13	2,050	2,150	2,200	13	Telephone/Internet	2,200	2,200	13
14	8,000	6,000	19,375	14	Legal Fees (Land Use, Contracts, Cost Recovery)	15,000	15,000	14
15	4,500	6,000	6,000	15	Contracted Services (Plowing and Gravel)	6,000	6,000	15
16	12,500	15,000	20,000	16	Engineering	35,000	35,000	16
17	13,000	35,010	32,000	17	Land Use Planning	50,000	50,000	17
18	5,410	6,000	12,000	18	Audit and Bookkeeping Services	20,000	20,000	18
19	1,500	2,000	4,000	19	Repairs & Maintenance	5,000	5,000	19
20	1,000	1,200	1,300	20	Insurance	1,400	1,400	20
21	3,500	3,500	3,500	21	Mayor / Council Expenses	2,500	2,500	21
22	2,000	2,000	2,000	22	Dues, Subscriptions, Email Server Upgrade	4,000	4,000	22
23	3,000	6,000	6,000	23	Office Supplies	6,000	6,000	23
24	600	1,200	1,200	24	Education, Travel	1,000	1,000	24
25	570	600	600	25	Advertising	600	600	25
26	600	600	1,000	26	Community Appropriations Grant	1,000	2,000	26
27	49,000			27	Community Project (Committee Meetings Attendance and Collaterals)	2,500	2,500	27
28	700	1,000	1,000	28	Miscellaneous	2,000	1,000	28
29	109,550	89,410	113,325	29	TOTAL MATERIALS AND SERVICES	155,350	155,350	- 29
3.0				30	CAPITAL OUTLAY			######################################
30	653	-		31				31
32				32	FEMA HAZARD MITIGATION PLAN	30,200	30,200	32
33				33				33
34				34				34
35				35				35
36				36				36
37	653		-	37	TOTAL SPECIAL PROJECT FUNDS	30,200	30,200	- 37
38	136,284	115,491	157,713	38	ORGANIZATIONAL UNIT / ACTIVITY TOTAL	265,350	265,350	- 38

FORM LB-30

ALLOCATED TO AN ORGANIZATIONAL UNIT OR PROGRAM & ACTIVITY

General Fund City of Mosier

		Historical Data					Dudget for Next Veer		_
	Act	ual	Adopted Budget		REQUIREMENTS FOR:		Budget for Next Year		
	First Preceding	First Preceding	This Year		Parks Administration	Proposed By	Approved By	Adopted By	
	Year 2018-19	Year 2019-20	Year 2020-21		·	Budget Officer	Budget Committee	Governing Body	i
1				1	PERSONNEL SERVICES				1
2	2,896	5,953	2,977	2	City Recorder	3,096	3,096		2
3	7,644	13,898	4,170	3	Maintenance	3,336	3,336		3
4	1,170	2,113	1,408	4	Employee Benefits	1,671	1,671		4
5	11,359	7,785	11,677	5	City Manager	4,048	4,048		5
6				6					6
7				7					7
8	23,069	29,749	20,232	8	TOTAL PERSONNEL SERVICES	12,151	12,151		8
9				9			[1	9
10				10	MATERIALS AND SERVICES				10
11		1,000	1,000	11	Beautification/Art/Lighting/Signs	500	500		11
12	500	650	650	12	Gas/Oil	650	650		12
13	5,000	5,000	5,000	13	Contracted Services	3,000	3,000		13
14	500	500	500	14	Audit	300	300		14
15	2,500	2,500	2,500	15	Maintenance & Supplies	1,500	1,500		15
16	500	500	500	16	Insurance	500	500		16
17	4,500	6,000	6,000	17	Chemical Toilets	6,000	6,000		17
18	500	500	500	18	Miscellaneous	500	500		18
19				19			-		19
20				20			-		20
21				21			-		21
22				22			-		22
23				23			-		23
24				24			-		24
25	14,000	16,650	16,650	25	TOTAL MATERIALS AND SERVICES	12,950	12,950		25
26				26	CAPITAL OUTLAY				26
27	-	1	2,500	27	Mosier School and City Sign				27
28			51,340	28	Mosier Center Plaza and Hub Design Services	89,000	89,000		28
29				29	Rock Ck Park Site Restoration	200,000	200,000		29
30				30			-		30
31				31			-		31
32				32			-		32
33	-	-	53,840	33	TOTAL CAPITAL OUTLAY	289,000	289,000	-	33
34	37,069	46,399	90,722	34	ORGANIZATIONAL UNIT / ACTIVITY TOTAL	314,101	314,101	-	34

FORM
LB-30

ALLOCATED TO AN ORGANIZATIONAL UNIT OR PROGRAM & ACTIVITY

General Fund	City of Mosier
--------------	----------------

	Historical Data					Budget for Next Year			
	Act	ual	Adopted Budget	REQUIREMENTS FOR:					
	Second Preceding	First Preceding	This Year		Parks SDC	Proposed By	Approved By	Adopted By	l
	Year 2018-19	Year 2019-20	Year 2020-21			Budget Officer	Budget Committee	Governing Body	L_
1				1	PERSONNEL SERVICES				1
2				2					2
3				3					3
4				4					4
5				5					5
6				6					6
7				7					7
8	-	-	-	8	TOTAL PERSONNEL SERVICES	-	-	-	8
9			·	9	Total Full-Time Equivalent (FTE)	l			9
10				10	MATERIALS AND SERVICES				10
11		-	-	11	Legal Fees	-	-		11
12	450	450	450	12	Permit Fee	450	450		12
13				13			-		13
14				14			-		14
15				15			-		15
16				16			-		16
17				17			-		17
18				18			-		18
19				19			-		19
20				20			-		20
21				21			-		21
22				22			-		22
23				23			-		23
24				24			-		24
25				25			-		25
26				26			-		26
27	450	450	450	27	TOTAL MATERIALS AND SERVICES	450	450	-	27
28				28	CAPITAL OUTLAY				28 29
29	68,000	51,340			Original Grant from ORPD				29
30		28,171	13,171		City SDC Match for OPRD Mosier Hub Grant - Design Services	48,000	48,000		30
31				31					31
32			11,600		Parks SDC Study	5,000	5,000		32
33				33					33
34				34					34
35	68,000	79,511	39,771	35	TOTAL CAPITAL OUTLAY	53,000	53,000	-	35
36	68,450	79,961	40,221	36	ORGANIZATIONAL UNIT / ACTIVITY TOTAL	53,450	53,450	-	36

F	0	R	M	
	D	2	^	

ALLOCATED TO AN ORGANIZATIONAL UNIT OR PROGRAM & ACTIVITY

General Fund City of Mosier

		Historical Data					Budget for Next Year		\Box
	Act	ual	Adopted Budget		REQUIREMENTS FOR:				
	Second Preceding	First Preceding	This Year		Municipal Court Administration	Proposed By	Approved By	Adopted By	
	Year 2018-19	Year 2019-20	Year 2020-21			Budget Officer	Budget Committee	Governing Body	
1				1	PERSONNEL SERVICES				1
2				2					2
3				3					3
4				4					4
5				5					5
6				6					6
7				7					7
8	-	-	-	8	TOTAL PERSONNEL SERVICES	-	-	-	8
9	-	-	-	9	Total Full-Time Equivalent (FTE)	-			9
10				10	MATERIALS AND SERVICES				10
11	5,000	3,000	2,000	11	Office Supplies	2,000	2,000		11
12				12					12
13				13					13
14				14					14
15				15					15
16				16					16
17				17					17
18				18					18
19				19					19
20				20					20
21				21					21
22				22					22
23				23					23
24	_	_		24					24
25	_	_		25					25
26		_		26					26
27	5,000	3,000	2,000	27	TOTAL MATERIALS AND SERVICES	2,000	2,000		27
28				28	CAPITAL OUTLAY				28
29				29			,		29
30				30					30
31				31					31
32				32					32
33				33					33
34				34					34
35	-	-	•	35	TOTAL CAPITAL OUTLAY	-	•	-	35
36	5,000	3,000	2,000	36	ORGANIZATIONAL UNIT / ACTIVITY TOTAL	2,000	2,000	-	36

FORM LB-30

ALLOCATED TO AN ORGANIZATIONAL UNIT OR PROGRAM & ACTIVITY

General Fund City of Mosier

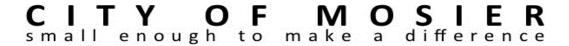
		Historical Data		I			5 1 16 11 11		П
	Act	ual	Adopted Budget	1	REQUIREMENTS FOR:		Budget for Next Year		
	First Preceding	First Preceding	This Year		Cemetery Administration	Proposed By	Approved By	Adopted By	
	Year 2018-19	Year 2019-20	Year 2020-21		<u></u>	Budget Officer	Budget Committee	Governing Body	
1				1	PERSONNEL SERVICES				1
2	2,896	5,953	2,977	2	City Recorder	9,287	9,287		2
3	3,822	11,119	4,170	3	Maintenance	3,336	3,336		3
4	1,170	2,113	1,408	4	Employee Benefits	1,671	1,671		4
5	3,786	7,785	7,785	5	City Manager	4,048	4,048		5
6				6			-		6
7				7			-		7
8	11,674	26,970	16,340	8	TOTAL PERSONNEL SERVICES	18,342	18,342	-	8
9				9					9
10				10	MATERIALS AND SERVICES				10
11	350	1,000	1,000	11	Contracted Services	1,000	1,000		11
12				12			-		12
13	100	500	1,000	13	Audit		-		13
14	125	1,125	1,125	14	Maintenance & Supplies	1,125	1,125		14
15	125	150	150	15	Licenses and Permits	150	150		15
16		50	50	16	Office Supplies	50	50		16
17				17			-		17
18				18			-		18
19				19			-		19
20				20			-		20
21				21			-		21
22				22			-		22
23				23			-		23
24				24			-		24
25				25			-		25
26				26					26
27	700	2,825	3,325	27	TOTAL MATERIALS AND SERVICES	2,325	2,325	-	27
28				28	CAPITAL OUTLAY				28 29
29				29					29
30				30					30
31				31					31
32	_			32					32
33	_			33					33
34				34					34
35	-	-	-	35	TOTAL CAPITAL OUTLAY	-			35
36	12,374	19,665	2,325	36	ORGANIZATIONAL UNIT / ACTIVITY TOTAL	20,667	20,667	<u>-</u>	36

FORM

NOT ALLOCATED TO AN ORGANIZATIONAL UNIT OR PROGRAM

-		
LB-30	General	City of Mosier
	(name of fund)	

	(name or rung)									
		Historical Data	T	_			Budget for Next Year			
	Act	ual	Adopted Budget		REQUIREMENTS NOT ALLOCATED				4	
	Second Preceding	First Preceding	This Year			Proposed By	Approved By	Adopted By		
	Year 2018-19	Year 2019-20	Year 2020-21	ļ		Budget Officer	Budget Committee	Governing Body		
1				1	PERSONNEL SERVICES NOT ALLOCATED					
2				2					2	
3				3					3	
4	-	-	-		TOTAL PERSONNEL SERVICES	-	•	-	4	
5	-	 	-	5	Total Full-Time Equivalent (FTE)	-			5	
6				6	MATERIALS AND SERVICES NOT ALLOCATED				6	
7				7					7	
8				8					8	
9	-	-	-	9	TOTAL MATERIALS AND SERVICES	-	-	-	9	
10				10					10	
11		·			OPRD Mosier Plaza and Hub Grant Remaining Funds for the Year	286,000	286,000		11	
12				12	Cemetery Endowment Funds (Gabay Family)	6,000	6,000		12	
13	-	-	-	13	TOTAL CAPITAL OUTLAY	292,000	292,000	-	13	
14				14	DEBT SERVICE				14	
15				15					15	
16				16					16	
17		-	-	17	TOTAL DEBT SERVICE	-	•	-	17	
18				18	SPECIAL PAYMENTS				18	
19				19					19	
20				20					20	
21	-	-	-	21	TOTAL SPECIAL PAYMENTS	-	-	-	21	
22				22	INTERFUND TRANSFERS				22	
23			[23					23	
24			549,000	24	Transfer from General Fund to JUF Fund				24	
25	-	-	549,000	25	TOTAL INTERFUND TRANSFERS		-	-	25	
26	25,000	20,000	20,000	26	OPERATING CONTINGENCY	20,000	20,000		26	
27	25,000	20,000	569,000	27	Total Requirements NOT ALLOCATED	312,000	312,000	-	27	
28	198,944	253,005	332,721	28	Total Reqs. for ALL Org. Units/Progams within General Fund	687,568	687,568	_	28	
29				29	RESERVED FOR FUTURE EXPENDITURES:				29	
30		500,000	500,000	30				·s-s-s-s-s-s-s-s-s-s-s-s-s-s-s-s-s-s-s-	30	
31		12,000	12,000	+	Ending Reserve Balance - Parks SDC	24,000	24,000		31	
32	124,128	103,905	103,905		Reserved for Future Expenditures - Unspecified	81,938	81,938		32	
33	124,128	615,905	615,905	_	TOTAL RESERVED FOR FUTURE EXPENDITURES	105,938	105,938	-	33	
34	,-=0	,			Ending balance (prior years) - Unrestricted				34	
35					Ending balance (prior years) - Parks SDC				35	
				1	UNAPPROPRIATED ENDING FUND BALANCE		<u> </u>	<u> </u>		
36			32.150	36		25,130	25,130		36	
37	348,072	888,910	1,549,776		TOTAL REQUIREMENTS	1,130,636	1,130,636	-	37	
	3-0,072	555,910	1,343,770	3,	TOTALREQUIRENTS	1,100,000	1,130,030		٠,	



WATER ENTERPRISE FUND

PURPOSE

The city is responsible for providing adequate, safe and reliable water to its residents. The Water Enterprise fund ensures that the city can continue to meet its water system obligations, including supply, distribution, treatment and storage systems. The 2021/22 water budget includes grant and loan dollars, water service revenues, SDC charges, and other miscellaneous revenue sources.

FY 20/21 ACCOMPLISHMENTS

- 1. The USDA grant/loan resources were awarded in FY 2018/19 for \$1.4 million, with the requirement of a \$100,000 city match. The project secures a secondary water source and updates telemetry and eastside pump station facilities. In 2019/20 and 2020/21, match funds were used on engineering design and consulting services to determine risks and benefits of selected site conditions and evaluation of water quality and quantity between the city aquifer and the watershed aquifer. The project was then prioritized in phases with the decision to construct the a new eastside pump station and update telemetry systems prior to constructing the new emergency well. The city received bids for construction of the eastside pump station in May 2021. Construction will begin in July/August of 2021. In addition a final site was selected for the emergency well and the city engineer negotiated an easement with the landowner and began planning the water system updates and NEPA permitting required to construct the well. Interim financing and bond documents were also completed and the City is approved to begin funding construction of the project.
- 2. The City of Mosier entered into an IGA with the City of Hood River for utility billing services. This was a long four month administrative project involving the city recorder, city engineer, city manager and a team of 4 people from the City of Hood River. However, we now have online utility billing and efficient accounting of the City's utility revenue.

GOALS FOR FY21/22 BUDGET YEAR

- 1. The City Engineer and RH2 Engineers will work together to finalize the construction contract, with assistance from the city planner and city attorney. The eastside pump station will be constructed with new telemetry systems and the permit and approve and secure the final site for the new emergency well, construct the new eastside pump station and upgrade telemetry. Once the NEPA permitting is complete, the new well will be drilled and permitted with the Oregon Health Authority in FY 2022.
- 2. The City will continue to contract with Jacobs Engineering for water operations and maintenance (as well as WWTP operations), which will provide secure, permanent staffing for both water and sewer services and a team of qualified individuals from Jacobs to be available after hours for emergency operations.
- 3. City staff will finalize and present the water SDC study to Council, which was started last fiscal year.
- 4. The City of Hood River will continue to provide Mosier with utility billing services this fiscal year, assuringl streamlined, regular billing accuracy as well as an online platform for bill pay.

F	ORM
1	R-20

Water	Eun	٨
vvalei	run	u

CITY OF MOSIER

		Historical Data					Budget for Next Year		
	Actua Second Preceding Year 2018-19	First Preceding Year 2019-20	Adopted Budget This Year Year 2020-21		RESOURCE DESCRIPTION	Proposed By Budget Officer			
	1001 2010 15	1001 2013 20	1001 2020 21			budget Officer	Budget committee	Governing Body	
1	313,614	355,569	283,384	1	Available cash on hand* (cash basis) or	312,526	312,526		1
2	-	, , , , , , , , , , , , , , , , , , , ,			Net working capital (accrual basis)	,,,,,,,,,,,,,,,,,,,,,,,,,,,,,,,,,,,,,,,	-		2
3	-			3	Previously levied taxes estimated to be received		-		3
4		10,000	10,000	4	Interest	7,000	7,000		4
5	-			5	Transferred IN, from other funds		-		5
6	-			6	OTHER RESOURCES		-		6
7	-			7			-		7
8	163,000	172,000			WATER SERVICE REVENUES	181,000	181,000		8
9		1,400,000			USDA LOAN - \$763,000 / USDA GRANT - \$637,000	1,400,000	1,400,000		9
10	951	1,020			MISC REVENUES (BULK WATER, ETC.)	-	-		10
11	10,000	10,000			STATE GRANTS	-	-		11
12	25,000	13,500	18,000		CONNECTION/SDC FEES	17,996	17,996		12
13	15,000			13			•		13
14	1,200	1,200	1,200	14	INVESTMENT INCOME	see interest above	see interest above		14
15				15			-		15
16				16			-		16
17				17			-		17
18				18			-		18
19				19			-		19
20				20			-		20
21				21			-	2	21
22				22			-	2	22
23				23			-		23
24				24			-		24
25				25			-		25
26				26			-		26 27
27 28				27 28			-		28
29	528,765	1,963,289	1,887,984		Total resources, except taxes to be levied	1,918,522	1,918,522	_ 4	28 29
30	320,703	1,303,203	1,007,304			1,310,322	1,310,322		30
31		<u> </u>			Taxes collected in year levied				31
32	528,765	1,963,289			TOTAL RESOURCES	1,918,522	1,918,522	8.1.1.1.1.1.1.1.1.1.1.1.1.1.1.1.1.1.1.1	32
32	320,703	1,303,203	1,007,304	32	IO IAL NESOUNCES	1,310,322	1,310,322	- 3	34

*The balance of cash, cash equivalents and investments in the fund at the beginning of the budget year

150-504-020 (rev 10-16)

FORM LB-30

ALLOCATED TO AN ORGANIZATIONAL UNIT OR PROGRAM & ACTIVITY

Water Fund City of Mosier

	Historical Data					Budget for Next Year				
	Act	tual	Adopted Budget		REQUIREMENTS FOR:		ŭ			
	Second Preceding	First Preceding	This Year		Administration	Proposed By	Approved By	Adopted By		
	Year 2018-19	Year 2019-20	Year 2020-21			Budget Officer	Budget Committee	Governing Body		
1				1	PERSONNEL SERVICES					
2	17,373	8,930	14,883	2	City Recorder	3,095	3,095	2		
3	13,377	5,559	2,085	3	Maintenance	1,668	1,668	3		
4				4			-	4		
5	5,850	10,566	7,042	5	Employee Benefits	8,354	8,354	5		
6	18,932	7,785	11,677	6	City Manager	12,144	12,144	6		
7				7			-	7		
8	55,532	32,840	35,687	8	TOTAL PERSONNEL SERVICES	25,261	25,261	8		
9				9	Total Full-Time Equivalent (FTE)			9		
10				10	MATERIALS AND SERVICES			10		
11	8,500	8,500	8,500	11	Utilities - Electricity, Water, Gas/Oil	8,500	8,500	11		
12	3,600	3,600	3,600	12	Telephone	4,000	4,000	12		
13	2,700	2,700	2,700	13	Legal Fees	2,000	2,000	13		
14	6,000	10,000	86,000	14	Jacobs Water Operations	65,000	65,000	14		
15				15	Hood River Utility Billing Services	8,378	8,378			
16	6,075	10,000	10,000	16	Engineering Services	8,000	8,000	16		
17	2,500	2,500	2,500	17	Audit	10,000	10,000	17		
18	8,500	18,500	8,500	18	Maintenance and Supplies	8,500	8,500	18		
19	6,400	6,400	3,925	19	Insurance	3,925	3,925	19		
20	800	1,500	1,500	20	Training	1,500	1,500	20		
21	300	300	300	21	Fire Patrol	300	300	21		
22	1,800	1,950	1,950	22	Water Samples	150	150	22		
23	150	150	150	23	Dues and Subscriptions	150	150	23		
24	500	500	500	24	Office Supplies	500	500	24		
25	100	300	300		Licenses and Permits	300	300	25		
26	3,500	3,500	2,500	26	Education and Outreach	2,500	2,500	26		
27				27			-	27		
28	51,425	70,400	132,925	28	TOTAL MATERIALS AND SERVICES	123,703	123,703	28		
29				29	CAPITAL OUTLAY			29		
30	11,000	11,000		30	Misc. Capital Outlay (Repairs)	10,000	10,000	30		
34	6,791	6,791		31				31		
32				32				32		
33				33				33		
34				34				34		
35				35				35		
36	17,791	17,791	-	36	TOTAL CAPITAL OUTLAY	10,000	10,000	- 36		
37	124,748	121,031	132,925	37	ORGANIZATIONAL UNIT / ACTIVITY TOTAL	158,964	158,964	- 37		

F	O	R	N	1
ı	R.	. 2	n	١

ALLOCATED TO AN ORGANIZATIONAL LINIT OR PROGRAM & ACTIVITY

	ALLOCATED TO AN ORGANIZATIONAL UNIT ON PROGRAM & ACTIVIT	
LB-30	Water Fund	City of Mosier

		Historical Data				Pudget for Next Year			
	Act	ual	Adopted Budget		REQUIREMENTS FOR:		Budget for Next Year		
	Second Preceding	First Preceding	This Year		<u>SDC</u>	Proposed By	Approved By	Adopted By	
	Year 2018-19	Year 2019-20	Year 2020-21			Budget Officer	Budget Committee	Governing Body	
1				1	PERSONNEL SERVICES				
2				2					
3				3					
4				4					
5				5					
6				6					
7				7					
8	-	-	-	8	TOTAL PERSONNEL SERVICES	-	-	-	
9	•	ı	-	9	Total Full-Time Equivalent (FTE)	-			
10				10	MATERIALS AND SERVICES				
11				11					
12					DEBT SERVICE				
13				13					
14				14					
15				15					
16				16					
17				17					
18				18					
19				19					
20				20					
21				21					
22				22					
23				23					
24				24					
25				25					
26				26					
27	•	•	-		TOTAL MATERIALS AND SERVICES	-	-	-	
28				28	CAPITAL OUTLAY				
29		-	-	29	USDA WATER SYSTEM PROJECT CITY MATCH				
30					Interim Finance Interest				
31		15,000			City Engineer and Planner (See USDA Water Project - Capital)				
32		66,500			Consulting Engineer (See USDA Project - Capital)				
33		8,500			Interim Financing and Bond Counsel (Capital)				
34		10,000		34	Bank Finance Fees (See USDA Project - Capital)				
35	-	100,000		35	TOTAL CAPITAL (See USDA Water Project - Capital)		-	-	
36	-	100,000	-	36	ORGANIZATIONAL UNIT / ACTIVITY TOTAL		-	-	

FORM LB-30

ALLOCATED TO AN ORGANIZATIONAL UNIT OR PROGRAM & ACTIVITY

Water Fund

City of Mosier

\Box		Historical Data					D. deet fee Neet Vee		П
	Act	:ual	Adopted Budget	1	REQUIREMENTS FOR:		Budget for Next Year		
	First Preceding	First Preceding	This Year		<u>Capital Reserve</u>	Proposed By	Approved By	Adopted By	1
	Year 2018-19	Year 2019-20	Year 2020-21			Budget Officer	Budget Committee	Governing Body	
1				1	PERSONNEL SERVICES				1
2				2					2
3				3					3
4				4					4
5				5					5
6				6					6
7				7					7
8	-	•	-	8	TOTAL PERSONNEL SERVICES	=	•		8
9				9	Total Full-Time Equivalent (FTE)				9
10				10	MATERIALS AND SERVICES				10
11			I	11	WATER SYSTEM UPDATE - SEE CAPITAL OUTLAY BELOW	l			11
12				12	USDA Water System Eastside PRV Project				12
13		8,500		13	Bond Counsel				13
14		40,000	25,000		Interim Finance Interest				14
15		64,500	20,000		City Engineer & City Planner				15
16		9,000	12,500		Legal				16
17		238,000	150,000		Consulting Engineer Design				17
18		936,000	300,000		Water System Project - Construction				18
19		216,500	50,000		Contingency & Misc.				19
20			7,000		Construction Inspection				20
21					USDA Water System New Well 5 Site				21
22					Site Evaluation/Permitting/Funding Application Update				22
23			2,250	23	Appraisal and Survey				23
24			6,000	24	Archaeological and Engineering				24
25					Legal and Title Report Parcel Purchase or Easement				25 26
26				_					
27	-	1,512,500	708,950	27	TOTAL MATERIALS AND SERVICES	<u> </u>	-	<u> </u>	27
28				28	CAPITAL OUTLAY				28
29		5,000	6		WATER SYSTEM UPDATE	1,400,000	1,400,000		29
30		31,500	6,580		Water Rate Study				30
31				31					31
32				32					32
33 34				33 34					33 34
-		20		-		4 400	4 400		
35	-	36,500	6,580		TOTAL CAPITAL OUTLAY	1,400,000	1,400,000		35
36	-	1,549,000	715,530	36	ORGANIZATIONAL UNIT / ACTIVITY TOTAL	1,400,000	1,400,000		36

NOT ALLOCATED TO AN ORGANIZATIONAL UNIT OR PROGRAM

LB-30	Water Fund	City of Mosier
LD 30	Trucci i unu	City of Modici

		Historical Data					Budget for Next Year		
	Acti	ual	A deated Dudget		REQUIREMENTS DESCRIPTION		Budget for Next Year		
	Second Preceding Year 2018-19	First Preceding Year 2019-20	Adopted Budget This Year Year 2020-21		REQUIREMENTS DESCRIPTION	Proposed By Budget Officer	Approved By Budget Committee	Adopted By Governing Body	
1				1	PERSONNEL SERVICES NOT ALLOCATED				111
2		· !-!-!-!-!-!-!-!-!-!-!-!-	-1-1-1-1-1-1-1-1-1-1-1-1-1-	2					2
3				3					3
4	-	-	-	4	TOTAL PERSONNEL SERVICES	-	-		4
5				5	Total Full-Time Equivalent (FTE)				5
6				6	MATERIALS AND SERVICES NOT ALLOCATED				6
7				7					7
8				8					8
9	-	-	•	9	TOTAL MATERIALS AND SERVICES	-	-		9
10				10	CAPITAL OUTLAY NOT ALLOCATED				10
11				11					11
12				12					12
13	-	-	-	13	TOTAL CAPITAL OUTLAY	-	-		13
14				14	DEBT SERVICE (SDC)				14
15	54,800	54,800	54,800	15	Interest and Principal Payment - Water Loan	54,800	54,800		15
16	5,400	5,400	5,400	16	Interest and Principal Payment - Well 2/3	5,400	5,400		16
17	3,290	7,000	7,000	17	Mosier Creek Bridge Debt Service	7,000	7,000		17
18	63,490	67,200	67,200	18	TOTAL DEBT SERVICE	67,200	67,200		18
19				19	SPECIAL PAYMENTS				19
20				20					20
21				21					21
22	-	-	-	22	TOTAL SPECIAL PAYMENTS	-	-		22
23				23	EMERGENCY OPERATIONS AND CAPITAL REPAIR				23
24		-	-	24	OPERATING AND CAPITAL REPAIR	50,000	50,000		24
25				25					25
26				26					26
27				27					27
28				28					28
29	-		-	_	TOTAL EMERGENCY FUNDS	50,000	50,000		29
30	40,000	12,300	40,000	_	OPERATING CONTINGENCY				30
31	103,490	75,790	107,200		Total Requirements NOT ALLOCATED	167,200	167,200		31
32	143,490	1,770,031	848,455	32	Total Requirements for ALL Org. Units/Progams within fund	1,558,964	1,558,964		32
33				33	RESERVED FOR FUTURE EXPENDITURES:		<u> </u>		33
34		-	22,837		Ending Reserve Balance - Water SDC's	50,000	50,000		34
35		-			Ending Reserve Balance - Capital Improvement Reserve	28,000	28,000		35
36		- 27.460	58,500	1	Ending Reserve Balance - Debt Service	34,000	34,000		36
37 38		37,469 37.469	30,521		Ending Reserve Balance - Short Lived Assets TOTAL RESERVED FOR FUTURE EXPENDITURES	13,500 125.500	13,500 125.500		37 38
38	445.660	37,469	813,031	_		125,500	125,500	 	38
40	115,660 189,148				Ending Balance (prior years) - Unrestricted Ending Balance (prior years) - Water SDC's				40
40	189,148 (3,526)								40
41	12,332				Ending Balance (prior years) - Capital Improvement Reserve Ending Balance (prior years) - Debt Service				41
42	12,332	<u>12.02.02.02.08.08.08.08.08.08.08.08.08.08.08.08.08.</u>		42	UNAPPROPRIATED ENDING FUND BALANCE	<u> </u>	<u>*************************************</u>	<u> </u>	42
43		144,823	83,611	43	(Reserved for First Quarter Operations)	66,858	66,858		43
44	560,594	2,028,113	1,852,297	44	TOTAL REQUIREMENTS	1,918,522	1,918,522		44



SEWER ENTERPRISE FUND

PURPOSE

The city is responsible for providing a wastewater treatment system that allows homes and businesses to safely dispose of their waste in a way that does the least harm to the environment. We currently hold a contract with Jacobs Engineering to run the sewage treatment plant, which covers repairs, maintenance and the annual NPDES permit and public water report.

PRIOR YEAR ACCOMPLISHMENTS

- 1. Following the oil train derailment in 2016, and restoration of the wastewater treatment plant (WWTP), the city finalized the Team Mosier agreement with UPRR in 2017/18 with a guarantee of normal treatment functions over the life of the facility. In 2018/19, the city completed a video inspection of Mosier's city sewer lines. We also engaged Tom Coleman and RH2 scientists to develop a scope and budget to update the city's long term sewage treatment plan. The scope included feasibility assessment of a tertiary treatment wetland, which replaces the existing damaged outfall pipe that empties into the Columbia River. During the feasibility assessment and completion of the WWTP Plan update in 2019/20, scientists and engineers determined that the tertiary treatment wetland is highly practical as well as beneficial to the environment. This finding was confirmed by DEQ with the go ahead to submit the updated plan for their approval. The new outfall system will send secondary treatment water to the wetland property northeast of the treatment plant into a restored wetland ecosystem. Oregon DEQ and Regional Solutions were engaged to assist with feasibility of the project. In 2020/21, DEQ requested Tom Coleman and John Grim address several questions about the project. They did so and since, we were asked by the Governor's office to submit the project for American Recovery Act Funding. If the project is funded, we will pursue an RFP for design and construction services.
- 2. Back in 2008, DEQ required the City to provide a Total Maximum Daily Load (TMDL) report as one of the jurisdictions responsible for stewardship of the Miles Creek subbasin, which includes the last reach of both Mosier and Rock Creeks before they join the Columbia River. With great enthusiasm and collaborations with ODOT, State Parks, Wasco County SWCD and ODFW, the City embarked upon funding and building its first stream shading and habitat restoration project, located in the Rock Creek floodplain and completed in 2013. This would become the first action implemented in light of DEQ TMDL requirements. In addition, the City, encouraging further stewardship, adopted ordinances to improve stormwater treatment and require new development to treat stormwater onsite through bioswale and below ground drywell solutions. However, the TMDL report itself was never completed. In 2019/20, DEQ contacted the city manager, requesting that the plan be completed and submitted in order to remain in compliance with state regulatory requirements for Clean Water. The City engineer, city planner and city manager completed the TMDL in 2019/20, documenting the prior work, as well as an upcoming stormwater master plan and public outreach plan and submitted it to DEQ. The final work product of FY 20/21 was a TMDL Action report submitted to DEQ by June 30th.

GOALS FOR CURRENT BUDGET YEAR

- 1. This year, the City engineer, manager and staff will confirm the American Recovery Act funding for the tertiary treatment outfall solution. If funded, the city manager will provide City Council with a supplementary budget allocating \$2.5 Million to the WWTP Update project.
- 2. City staff will complete the professional SDC rate study recommended last year, which will ensure the city's long term rate structure is balanced between the need for system reserves and fair utility rates.
- 3. The City Engineer and UPRR/Jacobs Engineering will continue working on the final inspection of the sewage treatment plant to assure all repairs conducted after the 2016 derailment are sound and no other malfunction has occurred. The warrantee on the restored facility and all functions affected by the oil spill expires in 2022 and communications regarding any needed improvements need to happen before the end of 2021 or mid FY 2021/2022.

RESOURCES

Sewer	City of Mosier
(Fund)	(Name of Municipal Corporation

		Historical Data					Budget for Next Year		
	Actual Second Preceding Year 2018-19	First Preceding Year 2019-20	Adopted Budget This Year Year 2020-21		RESOURCE DESCRIPTION	Proposed By Budget Officer	Approved By Budget Committee	Adopted By Governing Body	
1	432,106	381,461	395,000	1	Available cash on hand* (cash basis) or	352,000	352,000		1
2				2	Net working capital (accrual basis)		-		2
3	-			3	Previously levied taxes estimated to be received		-		3
4		15,000	10,000			8,000	8,000		4
5	-			5	Transferred IN, from other funds		-		5
6				6	OTHER RESOURCES		-		6
7	234,000	240,000	235,000		Sewer Service Revenues	245,000	245,000		7
8	3,000	3,000	3,000		Misc. Income		-		8
9	19,000	10,000	28,000	9	Connection/SDC Fees	17,416	17,416		9
10	15,000			10			-		10
11				11			-		11
12				12			-		12
13				13			-		13
14				14			-		14
15				15			-		15
16				16			-		16
17				17			-		17
18				18			-		18 19
19				19			-		19
20				20			-		20 21
21				21			-		21
22				22					22
23				23					23
24				24					24
25				25					25
26				26					26
27				27					27
28				28					28
29	703,106	649,461	671,000		Total resources, except taxes to be levied	622,416	622,416		29
30		-	-		Taxes estimated to be received	-	-		30
31	-			_	,				31
32	703,106	649,461	671,000	32	TOTAL RESOURCES	622,416	622,416	-	32

*The balance of cash, cash equivalents and investments in the fund at the beginning of the budget year

150-504-020 (rev 10-16)

F	O	R	M
ı	R.	. 2	n

ALLOCATED TO AN ORGANIZATIONAL UNIT OR PROGRAM & ACTIVITY

Sewer (name of fund) City of Mosier

		Historical Data Actual Adopted Budg					Budget For Next Year		1
	Actu	al	Adopted Budget		REQUIREMENTS FOR:				_
	J	First Preceding	This Year		<u>Administration</u>	Proposed By	Approved By	Adopted By	
	Year 2018-19	Year 2019-20	Year 2020-21			Budget Officer	Budget Committee	Governing Body	
1				1.	PERSONNEL SERVICES				
2				2					2
3	5,733	5,559	4,170	-	Maintenance /Public Works	1,668	1,668		3
4	23,164	8,930	14,883	4	City Recorder	3,096	3,096		4
5	5,850	10,566	7,042	5	Employee Benefits	8,354	8,354		5
6	22,719	7,785	11,677	_	City Manager	12,145	12,145		6
7				7					7
8	57,466	32,840	37,772	8	TOTAL PERSONNEL SERVICES	25,263	25,263	-	8
10				10	MATERIALS AND SERVICES				10
11	10,000	10,000	11,000		Utilities	10,000	10,000		11
12	285	285	300	12	Telephone	300	300		12
13	1,000	2,000	3,000	13	Contracted Services	12,000	12,000		13
14	9,000	5,000	5,000	14	Engineering Services	5,000	5,000		14
15	60,000	60,000	80,000	15	Jacobs WWTP Services	64,228	88,000	-	15
16	1,550	1,000	3,000	16	Audit	8,000	8,000		16
17	2,000	5,000	5,000	17	Maintenance & Supplies	5,000	5,000		17
18	2,860	2,860	3,000	18	Insurance	3,000	3,000		18
19	1,000	1,000	1,500	19	Office Supplies	1,500	1,500		19
20	350	1,000	2,500	20	Legal	2,500	2,500		20
21	2,200	2,200	2,200	21	Licenses & Permits	2,500	2,500		21
22	100	100	300	22	Hood River Billing Services	8,820	8,820		22
23		-	-	23					23
24				24					24
25				25					25
26				26					26
27	90,345	90,445	116,800	27	TOTAL MATERIALS AND SERVICES	122,848	146,620	-	27
28				28	CAPITAL OUTLAY				28
29	3,290	7,000	<u> </u>		HVAC	5,500	5,500		29
30				30	Outfall inspection	1,500	1,500		30
31				31					31
32				32					32
33				33					33
34				34					34
35	3,290	7,000	-	35	TOTAL CAPITAL OUTLAY	7,000	7,000	-	35
36	151,101	130,285	154,572	36	ORGANIZATIONAL UNIT / ACTIVITY TOTAL	155,111	178,883	-	36

FORM LB-30

ALLOCATED TO AN ORGANIZATIONAL UNIT OR PROGRAM & ACTIVITY

Sewer City of Mosier (name of fund)

		Historical Data					Budget For Next Year		П
	Act	ual	Adopted Budget		REQUIREMENTS FOR:		budget For Next Year		
	Second Preceding	First Preceding	This Year		33 - Capital Reserve	Proposed By	Approved By	Adopted By	
	Year 2018-19	Year 2019-20	Year 2020-21	L		Budget Officer	Budget Committee	Governing Body	Ш
1				1	PERSONNEL SERVICES				1
2				2					2
3				3					3
4				4					4
5				5					5
6				6					6
7				7					
8	-	-	-		TOTAL PERSONNEL SERVICES	-	-	-	8
9	-	-	-	9	Total Full-Time Equivalent (FTE)	-			9
10				10	MATERIALS AND SERVICES				10
11				11					11
12				12					12
13				13					13
14				14					14
15				15					15
16				16					16
17				17					17
18				18					18
19				19					19
20				20					20
21				21					21
22				22					22
23				23					23
24				24					24
25				25					25
26				26					26
27	-	-	-	27	TOTAL MATERIALS AND SERVICES	-	-	-	27
28				28	CAPITAL OUTLAY				28
29	-	-	-		Misc Capital Outlay	-			29
30	20,000	_		30	Outfall Inspection and Repair				30
31	5,000	6,000			Hwy 30 Sewer Service Repair				31
32	20,000				Video Inspection/Cleaning - Downtown Area				32
33		31,500			Sewer Rate Study (See SDC Capital Projects)				33
34				34					34
35	45,000	37,500	-		TOTAL CAPITAL OUTLAY	-	-	-	35
36	45,000	37,500	-	36	ORGANIZATIONAL UNIT / ACTIVITY TOTAL	-	-	-	36

FORM

ALLOCATED TO AN ORGANIZATIONAL UNIT OR PROGRAM & ACTIVITY

LB-30	Sewer	City of Mosier
	(name of fund)	

		Historical Data				Budget For Next Year				
	Act	ual	Adopted Budget		REQUIREMENTS FOR:		Budgett of Next real			
	Preceding	First Preceding	This Year		Sewer SDC	Proposed By	Approved By	Adopted By		
	Year 2018-19	Year 2019-20	Year 2020-21			Budget Officer	Budget Committee	Governing Body	1	
1				1	PERSONNEL SERVICES				1	
2				2					2	
3				3					3	
6				6					6	
7				7					7	
8	-	-	-	8	TOTAL PERSONNEL SERVICES	-	-	-	8	
9	-	-	-	9	Total Full-Time Equivalent (FTE)	-			9	
10				10	DEBT SERVICE				10	
11				11					11	
12				12					12	
13			135,000	13	Principal and Interest Payments - Sewer Loans	135,000	135,000		13	
14			3,290	14	Mosier Creek Bridge Debt Service	7,000	7,000		14	
15			7,000	15	Mosier Creek Bridge Loan Match				15	
16				16					16	
23				23					23	
24				24					24	
25				25					25	
26				26					26	
27	-	ı	145,290	27	TOTAL DEBT SERVICES	142,000	142,000	•	27	
28				28	CAPITAL OUTLAY				28	
29	75,000			29					29	
31		68,416	13,220	31	WWTP Update Plan				31	
32		10,000	9,725	32	Sewer SDC Study	5,000	5,000		32	
33				33					33	
34				34					34	
35	75,000	78,416	22,945	35	TOTAL CAPITAL OUTLAY	5,000	5,000	1	35	
36	75,000	78,416	168,235	36	ORGANIZATIONAL UNIT / ACTIVITY TOTAL	147,000	147,000	-	36	

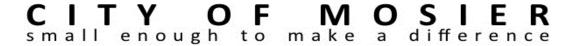
NOT ALLOCATED TO AN ORGANIZATIONAL UNIT OR PROGRAM

LB-30

Sewer City of Mosier

Ad	lm	inis	tra	tion	

					Administration	1			$\overline{}$
		Historical Data	T			Budget For Next Year			
	Acti				REQUIREMENTS DESCRIPTION	<u> </u>			4
	Second Preceding	First Preceding	Adopted Budget		REQUIREMENTS DESCRIPTION	Proposed By	Approved By	Adopted By	
	Second Preceding Year 2018-19	First Preceding Year 2019-20	This Year Year 2020-21			Budget Officer	Budget Committee	Governing Body	
4			101 2020 21		PERSONNEL SERVICES NOT ALLOCATED				1
2		:-:-:-:-:-:-:-:-:		2	TERSONNEL SERVICES NOT NEED ONLES			 	2
3				3					3
4	-	-	-	4	TOTAL PERSONNEL SERVICES	-	-	-	4
5				5	Total Full-Time Equivalent (FTE)				5
6				6	MATERIALS AND SERVICES NOT ALLOCATED				6
7				7	OPERATING EMERGENCY	32,000	32,000		7
8				8					8
9	-	-	-	9	TOTAL MATERIALS AND SERVICES	32,000	32,000	-	9
10				10	EMERGENCY CAPITAL AND OPERATIONS				10
11					CAPITAL EMERGENCY	50,000	50,000		11
12				12	SHORT LIVED ASSET EMERGENCY	15,000	15,000	ļ	12
13	-	-	-	13	TOTAL CAPITAL EMERGENCY	65,000	65,000	-	13
14				14	DEBT RESERVE				14
15	73,013	135,000			DEBT RESERVE	55,775	55,775		15
16	-	3,290		16					16
17	73,013	138,290	- 	17	TOTAL DEBT RESERVE	55,775	55,775	- 	17
18			::::::::::::::::::::::::::::::::::::::	18	SPECIAL PAYMENTS		::::::::::::::::::::::::::::::::::::::	<u> </u>	18
19 20				19 20					19 20
20 21				20 21	TOTAL SPECIAL PAYMENTS		_		20
21		-	 	21	INTERFUND TRANSFERS		 	 	22
23	::::::::::::::::::::::::::::::::::::::	30,000	::::::::::::::::::::::::::::::::::::::	23	FROM SEWER TO STORMWATER FOR STORMWATER PLAN		-:-:-:-:-:-:-:-:-:-:-:-:-:-:-:-:-:-:-:	<u>,,,,,,,,,,,,,,,,,,,,,,,,,,,,,,,,,,,,,</u>	23
24		30,000		24	THOM SEVENTO STORMWITTENT ON STORMWITTENT BIN				24
25				25					25
26				26					26
27				27					27
28	-	30,000		28	TOTAL INTERFUND TRANSFERS	-	-	-	28
29	20,000	25,000	25,000	29	OPERATING CONTINGENCY	25,000	25,000		29
30	157,809	193,290	25,000	30	Total Requirements NOT ALLOCATED	177,775	177,775	-	30
31	271,101	246,201		31	Total Requirements for ALL Org. Units/Progams within fund	302,111	325,883		31
32			322,867	32	RESERVED FOR FUTURE EXPENDITURES:				32
33	32,868	174,970	267,193		Reserved for future expenditure - Unspecified	107,530	87,758		33
34			21,000		Sewer SDC .				34
35	355,675	174,970	288,193	35	TOTAL RESERVED FOR FUTURE EXPENDITURES	107,530	87,758	-	35
36				36	Ending balance (prior years)				36
37				37	Ending Balance (prior years) - Water SDC's				37
38				38	Ending Balance (prior years) - Capital Improvement Reserve				38
39				39	Ending Balance (prior years) - Debt Service				39
					UNAPPROPRIATED ENDING FUND BALANCE				
40	322,312	35,000	35,000	40	(Reserved for First Quarter Operations)	35,000	31,000		40
41	1,106,897	649,461	671,000	41	TOTAL REQUIREMENTS	622,416	622,416	-	41



SPECIAL REVENUE FUND - STREETS

PURPOSE

The City is responsible for maintaining streets within the city limits. The primary source of revenue is the ODOT gas tax, a form of state revenue sharing.

PRIOR YEAR ACCOMPLISHMENTS

The City's Transportation System Plan (TSP) was completed in FY18/19. Accomplishments in FY19/20 addressed both annual street repair obligations and public improvements outlined in the TSP, including the following:

- 1. Completion of a street repair plan to address asphalt cracks, potholes and crosswalk repairs. All repairs were completed in FY 20/21
- 2. Design development of the 'West Gateway' project (entrance to Mosier from I-84). ODOT managed schematic design through construction drawings of sidewalks, street trees, and bike lanes along Hwy 30 through the first 1/4 mile of town (West Gateway). The project includes a crosswalk and safety provisions at each intersection with Highway 30. Construction bidding is currently underway.
- 3. Completed final design of Washington and 3rd Avenue streetscape funded by ODOT Small Cities Allotment grant. Construction bidding will be complete in July.
- 4. Contracted with plowing and gravel spreading and clean up for safe winter / spring road conditions
- 5. Successful grant application and award of \$215,000 for a new EV Charging Station and Solar Bike Charger to be placed at Mosier Plateau Trail parking lot.

WORKPLAN FOR FY 21/22

- 1. Continue working with ODOT through construction bidding and construction of the West Gateway project. Target completion Sept 2021.
- 2. Work with USFS and ODOT on FLAP grant submission for the final sections of the Hwy 30 Slo Mo Plan and pedestrian bridge across Mosier Creek,
- 3. Implementation of 3rd & Washington sidewalk construction project funded by ODOT Small Cities Allotment

RESOURCES

S٦	ΓR	F	F٦	ΓS

Fund

CITY OF MOSIER

(Name of Municipal Corporation)

	Historical Data						Budget for Next Year			
	Actual Second Preceding	First Preceding	Adopted Budget This Year		RESOURCE DESCRIPTION	Proposed By	Approved By	Adopted By		
	Year 2018-19	Year 2019-20	Year 2020-21			Budget Officer	Budget Committee	Governing Body		
									\square	
1	50,166	63,000	39,000	1	Available cash on hand* (cash basis) or	28,087	28,087		1	
2				2	Net working capital (accrual basis)		-		2	
3	-			3	Previously levied taxes estimated to be received		-		3	
4	400	400	400	4	Interest		-		4	
5				5	Transferred IN, from other funds		-		5	
6				6	OTHER RESOURCES		-		6	
7	28,000	28,000	28,000	7	ODOT Annual Revenue	28,000	28,000		7	
8		50,000	50,000	8	SCA ODOT Grant	50,000	50,000		8	
9				9	EV Charging Station Grant	215,000	215,000		9	
##				10			-		##	
##				11			-		##	
##				12			-		##	
##				13			-		##	
##				14			-		##	
##				15			-		##	
##				16			-		##	
##				17			-		##	
##				18			-		##	
##				19			-		##	
##				20			-		##	
##				21			-		##	
##				22			-		##	
##				23			-		##	
##				24			-		##	
##				25			-		##	
##				26			-		##	
##				27			-		##	
##				28			-		##	
##	78,566	141,400	117,400	29	Total resources, except taxes to be levied	321,087	321,087		##	
##	-	-			Taxes estimated to be received	-	-	-	##	
##	-				Taxes collected in year levied				##	
##	78,566	141,400	117,400	32	TOTAL RESOURCES	321,087	321,087		##	

*The balance of cash, cash equivalents and investments in the fund at the beginning of the budget year

150-504-020 (rev 10-16)

FORM
LB-30

ALLOCATED TO AN ORGANIZATIONAL UNIT OR PROGRAM & ACTIVITY

STREETS

Administration

		Historical Data				Budget for Next Year			П
	Act	tual	Adopted Budget		REQUIREMENTS FOR:		buuget for Next Tear		
	Second Preceding	First Preceding	This Year		<u>Administration</u>	Proposed By	Approved By	Adopted By	
	Year 2018-19	Year 2019-20	Year 2020-21			Budget Officer	Budget Committee	Governing Body	
4				1	PERSONNEL SERVICES				1
2	5,791	8,929	5,953	2	Finance/Recorder/Administrator	3,096	3,096		2
3	5,733	13,899	4,170	3	Maintenance Public Works	1,668	1,668		3
4	2,340	4,226	2,817	4	Employee Benefits		-		4
5	7,573	11,678	3,892	5	City Manager	4,048	4,048		5
6				6			-		6
7				7			-		7
8	21,437	38,732	16,832	8	TOTAL PERSONNEL SERVICES	8,812	8,812	-	8
9				9					9
10				10	MATERIALS AND SERVICES				10
11	4,800	4,800	4,800	11	Utilities	4,800	4,800		11
12	3,000	8,905	3,000	12	Land Use Planning	1,500	1,500		12
13	1,000	1,000	1,000	13	Legal Fees	1,000	1,000		13
14	3,000	4,000	5,000	14	Contracted Services	6,500	6,500		14
15	900	2,000	2,000	15	Engineering Services	12,000	12,000		15
16	1,200	1,200	3,000	16	Audit	2,000	2,000		16
17	1,000	3,500	1,200	17	Maintenance and Supplies	1,200	1,200		17
18	500	500	500	18	Insurance	500	500		18
19	500	500	500	19	Signs	500	500		19
20	350	350	350	20	Office Supplies	350	350		20
21	150	150	150	21	Education and Travel	150	150		21
22	100	100	100	22	Training	100	100		22
23				23			-		23
24				24			-		24
25				25			-		25
26				26			-		26
27	16,500	27,005	21,600	27	TOTAL MATERIALS AND SERVICES	30,600	30,600	-	27
28				28	CAPITAL OUTLAY				28
29	6,500	6,500	10,000	29	Pavement Repair				29
30	10,000			30	EV Charging Station	215,000	215,000		30
31		50,000	50,000	31	3rd Ave and Washington Street Pedestrian and Stormwater Project	50,000	50,000		31
32				32					32
33				33					33
34				34					34
35	16,500	56,500	60,000	35	TOTAL CAPITAL OUTLAY	265,000	265,000	-	35
36	54,437	122,237	98,432	36	ORGANIZATIONAL UNIT / ACTIVITY TOTAL	304,412	304,412	-	36

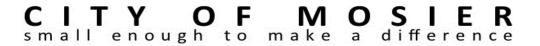
F	ORM	
L	B-30	

NOT ALLOCATED TO AN ORGANIZATIONAL UNIT OR PROGRAM

STREETS

(name of fund)

		Historical Data				Budget for Next Year			
	Act	ual	Adopted Budget		REQUIREMENTS DESCRIPTION			T	↓
	Second Preceding	First Preceding	This Year			Proposed By	Approved By	Adopted By	
1515151	Year 2018-19	Year 2019-20	Year 2020-21	- 10 10 1 - 10 10 10 10 10 10 10 10 10 10 10 10 10		Budget Officer	Budget Committee	Governing Body	1 2 2 2 2 2 2
				1	PERSONNEL SERVICES NOT ALLOCATED			<u> </u>	
2				2					2
3	-	-	_	3 4	TOTAL PERSONNEL SERVICES	_			3
5	-	-	-	Ė		-	-	-	5
5			 	5	Total Full-Time Equivalent (FTE)				5
- 6			::::::::::::::::::::::::::::::::::::::	ъ 7	MATERIALS AND SERVICES NOT ALLOCATED				7
8				8					8
9	_	_			TOTAL MATERIALS AND SERVICES				9
100000				10					10
11				11	CAFIIAL OUTLAT NOT ALLOCATED				11
12				12					12
13	_	_	_		TOTAL CAPITAL OUTLAY	_	_	_	13
14				14	DEBT SERVICE				14
15			<u> </u>	15	DEDISERVICE	<u> </u>			15
16				16					16
17	-	-	-		TOTAL DEBT SERVICE	-	-	-	17
18				18	SPECIAL PAYMENTS				18
19				19					19
20				20					20
21	-	ı	-	21	TOTAL SPECIAL PAYMENTS	-	-		21
22				22	INTERFUND TRANSFERS				22
23				23					23
24				24					24
25				25					25
26				26					26
27				27					27
28	-	-	-	28	TOTAL INTERFUND TRANSFERS	-	-	-	28
29		5,000	2,000	_	OPERATING CONTINGENCY	2,000	2,000		29
30	-	5,000	2,000		Total Requirements NOT ALLOCATED	2,000	2,000		30
31	54,437	122,337	98,432	-	Total Requirements for ALL Org.Units/Progams within fund	304,412	304,412	-	31
32			7,000	_	Reserved for future expenditure	14,675	14,675		32
33	50,166	_ -		33	Ending balance (prior years)				33
34		6,163	99,868	34	UNAPPROPRIATED ENDING FUND BALANCE (Reserved for First Quarter Operations)				34
35	127,337	207,300	117,400	35	TOTAL REQUIREMENTS	321,087	321,087	-	35



SPECIAL REVENUE FUND - JOINT USE FACILITY 'MOSIER CENTER'

PURPOSE

The Mosier Fire District and City of Mosier entered into an Intergovernmental Agreement (IGA) to fund, design and build a new Joint Use Fire/City Hall and Community Center in FY 2018-19. In the IGA, the City was named the fiscal manager of the project until start of construction. At the time of construction, the JUF Committee will propose a management plan for the new facility to their respective board/councils.

PRIOR YEAR ACCOMPLISHMENTS

During 2020-21, City staff, Fire District Chief, architect, contractor and fundraising consultant worked with Mayor Burns, Witt Anderson and Phil Evans on separate assignments to gain support from granting foundations, State legislature lottery and ARRA funding, Senate Community allocation funding and to develop accurate and timely construction cost estimating of the new facility through the following accomplishments:

- 1. Successful schematic design update with Minarik Architecture Team and Kirby Nagelhout Construction along with three updated construction cost estimates
- 2. Completion of fundraising graphic materials and narratives for three major grant applications, including site development funding from Oregon Parks, State lottery funds, State ARRA funding and Senate Community earmark funding as well as meetings with Ford Family Foundation and Meyer Memorial Trust.
- 3. Development of sources and uses document to assess current financial standing for the project and appeal to Fire District Board for approval of general bond funding.
- 4. City Council approvals, resolutions and legal documentation of second Site Restoration agreement to transfer over one million dollars from the original agreement to the JUF.

GOALS FOR CURRENT BUDGET YEAR

In 2021-2022, the JUF Committee will determine the best path forward to raise an additional \$3 million and review schematic design drawings, moving into the design development phase in order to hone the building's services to meet community needs and budget constraints. Key tasks and deliverables include:

- 1. JUF committee public meetings every two months to discuss progress and approve fundraising and design direction
- 2. Coordination of architect/CMGC contractors to move further into design development and finalize a working construction budget.
- 3. Coordination of the fundraising committee and management of the capital campaign
- 4. Grantwriting appeals to foundations and public agencies as well as appeals to to community and regional individual donors for their support of the project.

RESOURCES JOINT USE FACILITY

Fund	CITY OF MOSIER

(Name of Municipal Corporation)

		Historical Data							
	Actual Second Preceding Year 2018-19	First Preceding Year 2019-20	Adopted Budget This Year Year 2020-21		RESOURCE DESCRIPTION	Proposed By Budget Officer	Approved By Budget Committee	Adopted By Governing Body	
1	500,000	500,000	843,000	1	Available cash on hand* (cash basis) or	309,473	309,473		1
2	,	,	,	2	Net working capital (accrual basis)	,	-		2
3	-				Previously levied taxes estimated to be received		-		3
4		15,000	23,000	4	Interest		-		4
5				5	Transferred IN, from other funds		-		5
6				6	OTHER RESOURCES		=		6
7	49,000	49,000		7	City Team Mosier Award		=		7
8			5,000	8	Oregon Energy Trust	20,000	20,000		8
9		500,000	(500,000)	9	Fire District Funds from UPRR	500,000	500,000		9
##		15,000		10	Interest from Fire District UPRR Funds	10,000	10,000		##
##	5,000	5,000		11	Ford Family Foundation Grant	250,000	250,000		##
##					OPRD Plaza	450,000	450,000		##
##				13	Community Donations	150,000	150,000		##
##				14	UPRR Site Restoration Settlement	1,100,000	1,100,000		##
##				15			-		##
##				16			-		##
##				17			-		##
##				18					##
##				19					##
##				20					##
##				21					##
##				22					##
##				23					##
##				24					##
##				25					##
##				26					##
##				27					##
##				28					##
##	554,000	1,084,000	371,000	29	Total resources	2,789,473	2,789,473	-	##
##			-	30		-	-	-	##
##	-	-		31					##
##	554,000	1,084,000	371,000	32	TOTAL RESOURCES	2,789,473	2,789,473	-	##

FORM	1
LB-30	

ALLOCATED TO AN ORGANIZATIONAL UNIT OR PROGRAM & ACTIVITY

JOINT USE FACILITY Administration

CITY OF MOSIER

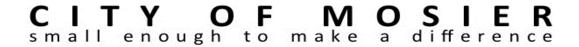
		Historical Data				Budget for Next Year				
	Acti		Adopted Budget		REQUIREMENTS FOR:					
	Second Preceding	First Preceding	This Year		<u>Administration</u>	Proposed By	Approved By	Adopted By		
	Year 2018-19	Year 2019-20	Year 2020-21			Budget Officer	Budget Committee	Governing Body		
1				1	PERSONNEL SERVICES					
2		5,953	5,953	2	City Recorder	6,191	6,191	2		
3		2,780		3			-	3		
4			1,408	4	Employee Benefits	1,671	1,671	4		
5		11,677	7,785	5	City Manager	12,145	12,145	5		
6				6			-	6		
7				7			-	7		
8	-	20,410	15,146	8	TOTAL PERSONNEL SERVICES	20,007	20,007	- 8		
9				9				9		
10				10	MATERIALS AND SERVICES					
11				11		<u> </u>	<u> </u>	1		
12		5,000	1,020	12	Land Use Planning (CUP, etc.)	1,020	1,020	1		
13		8,000	6,250	13	Legal Fees	3,000	3,000	1		
14		5,000	5,000	14	Engineering Services	3,000	3,000	1-		
15		10,000	10,000	15	Other Contracted Services	3,000	3,000	1		
16		5,000	5,000	16	Communications/Announcements	3,000	3,000	1		
17		500	500	17	Maintenance and Supplies	1,500	1,500	1		
18		6,500	22,000	18	Fundraising	38,000	38,000	1		
19		,	· · · · · · · · · · · · · · · · · · ·	19	5	,	-	1		
20		1,000	1,000	20	Office Supplies/Printing		-	2		
21		200	200	21	Travel		-	2		
22				22			-	2		
23				23			-	2		
24				24			-	2		
25				25			-	2.		
26				26			-	2		
27	-	41,200	50,970	27	TOTAL MATERIALS AND SERVICES	52,520	52,520	- 2		
28				28	CAPITAL OUTLAY					
29	::::::::::::::::::::::::::::::::::::::			29	Architecture/Engineering Services	<u>,,,,,,,,,,,,,,,,,,,,,,,,,,,,,,,,,,,,,</u>		2		
30	-	118,000		30	- Phase I Schematic Design Update and Cost Estimator	15,000	15,000	3		
31		502,000	463,000	31	- Phase II & III Schematic Design through Consruction Design Services	550,000	550,000	3		
32		80,000	75,000	32	- Additional Site Services if Needed (Survey, Geotech, Etc.)	40,000	40,000	3:		
33		104,463	104,463	33	- Contingency 15%	28,000	28,000	3:		
34		- /:	. ,	34		3,000	-	3,		
35		804,463	642,463	35	TOTAL CAPITAL OUTLAY	633,000	633,000	- 3:		
36	-	866,073	708,579	36	ORGANIZATIONAL UNIT / ACTIVITY TOTAL	705,527	705,527	- 3		

NOT ALLOCATED TO AN ORGANIZATIONAL UNIT OR PROGRAM

JOINT USE FACILITY

(name of fund) CITY OF MOSIER

		Historical Data				Budget for Next Year			
	Act	ual	Adopted Budget		REQUIREMENTS DESCRIPTION		- Jaugetter Hent Tear	1	
	Second Preceding	First Preceding	This Year			Proposed By	Approved By	Adopted By	
	Year 2018-19	Year 2019-20	Year 2020-21	 		Budget Officer	Budget Committee	Governing Body	- -
1				1	PERSONNEL SERVICES NOT ALLOCATED				1
2				2					2
3				3					3
4	-	-	-	4	TOTAL PERSONNEL SERVICES	-	-	-	4
5	***********	~~~~~~~~~~~	 	5	Total Full-Time Equivalent (FTE)		 	 	5
6				в	MATERIALS AND SERVICES NOT ALLOCATED			::::::::::::::::::::::::::::::::::::::	б
7				7					7
8				8	TOTAL ASSTRUCT SAND CERNICIES				8
9	- 	- 		9	TOTAL MATERIALS AND SERVICES	- 			9
10			<u> </u>	10	CAPITAL OUTLAY NOT ALLOCATED		::::::::::::::::::::::::::::::::::::::	::::::::::::::::::::::::::::::::::::::	10
11				11					11
12				12	TOTAL CADITAL OLITIAY				12 13
13	- 	- ::::::::::::::::::::::::::::::::::::	<u>-</u> 88888888888888888		TOTAL CAPITAL OUTLAY	- 		 	13
14			<u>(1989) </u>	14 15	DEBT SERVICE		<u> </u>	<u> </u>	15
15 16				16					16
17		_	_	17	TOTAL DEBT SERVICE	_	_	_	17
18				18					17 18
19		<u> </u>	<u> </u>	19	SI ECIAL I ATIVILIATS		::::::::::::::::::::::::::::::::::::::	::::::::::::::::::::::::::::::::::::::	19
20				20					20
21	_	_	_	21	TOTAL SPECIAL PAYMENTS	_	_		21
22				22	INTERFUND TRANSFERS				33
23	: -: -: -: -: -: -: -: -: -: -: -: -: -:	515,000			From Fire District Budget	<u> </u>	 		23
24		313)600		24	Thomas District Subject				24
27				27					27
28				28	TOTAL INTERFUND TRANSFERS				28
29		5,000	5,000	29	OPERATING CONTINGENCY	5,000	5,000		29
30	-	5,000	5,000		Total Requirements NOT ALLOCATED	5,000	5,000		30
31	-	866,073	708,579		Total Requirements for ALL Org. Units/Progams within fund	705,527	705,527	-	31
32		206,764	151,258		Reserved for future expenditure	2,072,783	2,072,783		32
33					Ending balance (prior years)				33
П					UNAPPROPRIATED ENDING FUND BALANCE				
34		6,163	6,163	34	(Reserved for First Quarter Operations)	6,163	6,163		34
35	-	1,077,837	871,000	35	TOTAL REQUIREMENTS	2,789,473	2,789,473	-	35



STORMWATER SDC FUND

PURPOSE

Stormwater planning is essential to water quality protection of the streams in the Miles Creeks subbasin (Mosier and Rock Creeks), especially as they enter the Columbia River through the City of Mosier. In order to accomplish clean surface water discharge, many of the city's streetscape and water system improvements are dependent upon stormwater policies that support regional and national Clean Water Act and EPA water quality standards. The Storwmater SDC fund enables the city to track toward development of a stormwater plan that outlines policies for innovative stormwater treatments that comply with and at best, improve upon national water quality standards.

PRIOR YEARS ACTIVITIES AND ACCOMPLISHMENTS

In FY2020-21 the City was required by Oregon DEQ to finalize a Total Maximum Daily Load (TMDL) report for the Miles Creeks Subbasin. This document outlined several actions the City has taken to address stormwater runoff, setting the stage for the SDC funded development of a city stormwater plan. However, due to the large number of Capital projects the City has taken on in the past few years, the stormwater plan has been put on hold until staff are available to complete it. In lieu of developing a plan this year the 2021-2022 budget provides a \$5,000 allowance for implementation of vegetative buffers, street trees and stormwater bioswales to be incorporated into planned capital projects such as the Mosier Hub, the 3rd & Washington project and the West Gateway project.

GOALS FOR CURRENT BUDGET YEAR

Continue saving SDC funds for a future city-wide stormwater plan document

Utilize \$5,000 for stormwater treatment measures in City capital improvement projects

RESOURCES

Stormwater SDC

(Fund)

CITY OF MOSIER

(Name of Municipal Corporation)

		Historical Data					Budget for Next Year		
	Actual Second Preceding Year 2018-19	First Preceding Year 2019-20	Adopted Budget This Year Year 2019-20		RESOURCE DESCRIPTION	Proposed By Budget Officer	Approved By Budget Committee	Adopted By Governing Body	
12.12.12	real 2010-19	rear 2019-20	real 2019-20	181818		Budget Officer	Budget Committee	Governing Body	==
1	14,955	55,369	36.051		Available cash on hand* (cash basis) or	26,157			1
2	14,555	33,303	30,031		Net working capital (accrual basis)	20,137			2
3					Previously levied taxes estimated to be received				3
4					Interest				4
5	30,000			5	Transferred IN, from SEWER Funds				5
6	00,000			6	OTHER RESOURCES				6
7	4,000	4,000	4,000		Connection/SDC Fees	4,000			7
8	·	,	,	8		·		8	8
9				9				9	9
10				10				1	10
11				11				1	11
12				12				1	12
13				13				1	13
14				14				1	14
15				15				1	15
16				16				1	16
17				17				1	17
18				18				1	18
19				19				1	19
20				20					20
21				21					21
22				22					22
23				23					23
24				24					24
25				25					25
26				26					26
27				27					27
28				28					28
29	48,955	59,369			Total resources, except taxes to be levied	30,157	-		29
30					Taxes estimated to be received	-			30
31	-	-			Taxes collected in year levied				31
32	48,955	59,369	40,051	32	TOTAL RESOURCES	30,157	-	- 3	32

*The balance of cash, cash equivalents and investments in the fund at the beginning of the budget year

150-504-020 (rev 10-16)

REQUIREMENTS SUMMARY

FORM LB-30

NOT ALLOCATED TO AN ORGANIZATIONAL UNIT OR PROGRAM

Stormwater SDC

(name of fund)

CITY OF MOSIER

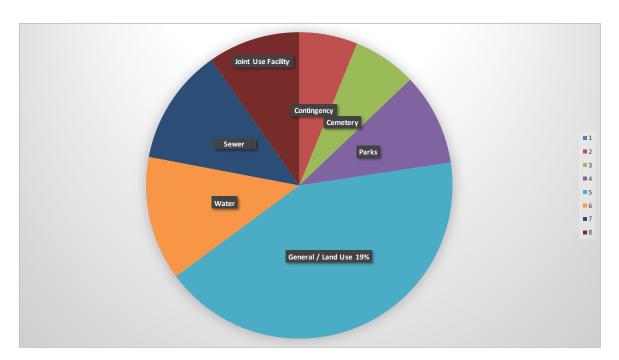
		Historical Data							Т
	Act			İ			Budget for Next Yea	ar	
	Second Preceding Year 2018-19	First Preceding Year 2019-20	Adopted Budget This Year Year 2020-21		REQUIREMENTS DESCRIPTION	Proposed By Budget Officer	Approved By Budget Committee	Adopted By Governing Body	
1				1	PERSONNEL SERVICES NOT ALLOCATED				1
2				2					2
3				3					3
4	-	-	-	4	TOTAL PERSONNEL SERVICES	-	-	-	4
5				5	Total Full-Time Equivalent (FTE)				5
В				6	MATERIALS AND SERVICES NOT ALLOCATED				6
7	1,000	-	1,160	7	Engineering	1,000			7
8				8		<u> </u>			8
9		-	1,160	9	TOTAL MATERIALS AND SERVICES	1,000	-	-	9
10				10	CAPITAL OUTLAY NOT ALLOCATED				10
11		20,000	11,000	11	Stormwater Capital	5,000			11
12				12					12
13	-	20,000	11,000	13	TOTAL CAPITAL OUTLAY	5,000	-	-	13
14				14	DEBT SERVICE				14
15				15					15
16				16					16
17	-	-	-	17	TOTAL DEBT SERVICE	-	-	-	17
18				18	SPECIAL PAYMENTS				18
19				19					19
20				20					20
21	-	-	-	21	TOTAL SPECIAL PAYMENTS	-	-	-	21
22				22	INTERFUND TRANSFERS				22
23				23					23
24				24					24
25				25					25
26				26					26
27				27					27
28	-	-	-	28	TOTAL INTERFUND TRANSFERS	-	-	-	28
29		4,060	4,000	29	OPERATING CONTINGENCY	2,000			29
30	-	16,160		30	Total Requirements NOT ALLOCATED	6,000	-	-	30
31	-	28,000		31	Total Requirements for ALL Org. Units/Progams within fund	8,000	-	-	31
32		13,369	16,891	32	Reserved for future expenditure	20,157			32
33	7,034	-		33	Ending balance (prior years)				33
34		18,000	7,000	34	UNAPPROPRIATED ENDING FUND BALANCE (Reserved for First Quarter Operations)	2,000			34
35	7,034	59,269	· ·	_	TOTAL REQUIREMENTS	30,157	-	-	35

SALARY WAGE ALLOCATION %

								JUF Special	
	Street	Contingency	General - Parks	General - Cemetery	General/Land Use	Water	Sewer	Revenue	Total
City Manager	Not Allowable		5.00%	5.00%	45.00%	15.00%	15.00%	15.00%	100.00%
City Recorder / Finance Officer			5.00%	15.00%	60.00%	5.00%	5.00%	10.00%	100.00%
Maintenance			15.00%	15.00%	5.00%	10.00%	5.00%	0.00%	50.00%
Contingency		12.50%							
Employee Benefits (health and retirement)	0.00%		5.00%	5.00%	35.00%	25.00%	25.00%	5.00%	0.00%
TOTAL FTE'S (2.5)	0.00%	0.00%	17.50%	27.50%	107.50%	25.00%	22.50%	25.00%	250.00%

SALARY WAGE ALLOCATION (w/benefits)

								G	en Adm- Land			J	UF Special	
	Street	C	ontingency	Ge	eneral - Parks	Ger	neral - Cemetery		Use	Water	Sewer		Revenue	FY 21-22 TL
City Manager	\$			\$	4,048.14	\$	4,048.14	\$	36,433.29	\$ 12,144.43	\$ 12,144.43	\$	12,144.43	\$ 80,962.86
City Recorder / Finance Officer	\$ -			\$	3,095.63	\$	9,286.90	\$	37,147.59	\$ 3,095.63	\$ 3,095.63	\$	6,191.26	\$ 61,912.65
Maintenance	\$ -			\$	5,003.44	\$	5,003.44	\$	1,667.81	\$ 3,335.63	\$ 1,667.81	\$	-	\$ 16,678.13
Contingency		\$	12,764.29											\$ 12,764.29
Employee Benefits (health and retirement)	\$ -			\$	1,670.70	\$	1,670.70	\$	11,694.90	\$ 8,353.50	\$ 8,353.50	\$	1,670.70	\$ 33,414.00
TOTAL	\$ -	\$	12,658.27	\$	13,817.91	\$	20,009.18	\$	86,943.59	\$ 26,929.19	\$ 25,261.37	\$	20,006.39	\$ 205,731.93





Fiscal Year 2021/22 **Budget Appendix**

City of Mosier FY 2021/2022 Workplan

#	Project	20	18	20	19	20	020	20	21	20	22	20)23	$\overline{}$	COST
								-						_	
	STR, Tree Protection Ordinances and Other Ordin	ance Update:	s											\$	13,25
	Housing Related Ordinance Updates													\$	7,20
3	3rd Ave/Wash (const. due 10/10/21)													\$	50,00
4	USDA Water System Update (\$1,829,993 TL)														
	Eastside BPS & Telemetry Construction													\$	455,70
	Permitting/Engineering													\$	564,84
	Well #5 Construction													\$	809,44
5	Mosier Center (\$6,500,000 TL)													\$	2,789,47
6	Mosier Center Plaza and Hub (Completion Due A	May '23)												\$	979,00
7	UPPRR Property Deed/JUF Master Plan													\$	18,00
6	WWTP Feasibility Assessment/Update													\$	75,00
8	Water/Sewer Rate Study													\$	65,00
9	SDC Studies													\$	45,00
10	Mosier West Gateway/Hwy 30 ODOT (Not in Budg	jet)												\$	650,00
11	Derailment Site Restoration													\$	200,00
12	Electric Utility Options Feasibility Assess.													\$	50,00
	EV Charging Station													\$	215,00
14	Streetlight LED Retrofit	Ongoing impl	ementation a	s street lights b	ourn out									\$	6,00
5	Mosier Plateau Trail Extension														
16	Quarry Development														
_	TOTAL													\$	6,922,46

KEY
Feasibility
Funding
Contracting
Design/Permitting/Bids
Ordinance Update
Implementation

Project Cost Estimate for Well No. 5 PER Amendment

JG: Updated 5/26/21

Water Project - Cost Estimates all Phases

Project Description and Line Item	Units		Unit Price	Quantity	Total
Well No. 5 Construction					
Well Drilling	LS	\$	205,925	1	\$ 205,925
Wellhead Improvements	LS	\$	150,000	1	\$ 250,000
Construction Subtotal					\$ 455,925
Construction Contingency (15%)					\$ 68,389
Total Construction					\$ 809,447
Eastside BPS & Telemetry Construction					
New Pump/PRV Station	LS	\$	250,000	1	\$ 300,000
Telemetry and Control System - System Wide	LS	\$	25,000	2	\$ 134,000
Construction Subtotal					\$ 434,000
Construction Contingency (5%)					\$ 21,700
Total Construction					\$ 455,700
Consultant Design Team Estimate					
RH2 Consulting Team - Contracted Fee	LS	\$	285,133	1	\$ 285,133
RH2 Consulting Team - Proposed Fee Amendment	LS	\$	121,833	1	\$ 121,833
Total Design Engineering					\$ 406,966
Mosier In-House Expenses					
Permitting and Approval Fees	LS	\$	20,000	1	\$ 20,000
Property Acquisition Expense	LS	\$	40,000	1	\$ 40,000
Contracted Engineering and Planning Services	LS	\$	65,380	1	\$ 65,380
Proposed Amendment to Contracted Services	LS	\$	35,000	1	\$ 35,000
Staff Legal	LS	\$	9,000	1	\$ 9,000
David Carracal	LS	\$	8,500	1	\$ 8,500
Bond Counsel		-			

Grand Total \$ 1,829,993
Funded Budget \$ 1,522,418
Deficit \$ 307,575
20.2%

City of Mosier - Water Project, Amended Schedule (May 2021)																	
	2021 2022																
	June July	Augu S	ept Oct	Nov	Dec	Jan	Feb	Mar	Apr	May	Jun	Jul	Aug	Sep	Oct	Nov	Dec
Water System Project - New Well 5 Site																	
Well No. 5 - Landuse Approval																	
Well No. 5 - PER & NEPA Amendments																	
Well No. 5 - USDA Supplemental Funding Application																	
Water System Project - Eastside BPS Design & Construction																	
City Engineering Services, Bonding, Inspection, etc.																	
PS&E (done)																	
Bidding and Award																	
Construction																	
Water System Project - Well No. 5 Design and Construction	-																
City Engineering Services, Bonding, Inspection, etc.																	
PS&E																	
Bidding and Award (assuming we bid well drilling and wellhead construction together)																	
Construction (well drilling, source approval, wellhead construction, project closeout)																	

City of Mosier - John Grim & Associcates (JGA) - Engi	neering Services - FY 21/22	
GENERAL FUND		
Development-Related Services - Cost Recovery		\$ 25,000
General Services/Misc. Projects		\$ 15,000
Subtotal		\$ 40,000
WATER ENTERPRISE FUND		
General Engineering Services		\$ 5,000
SEWER ENTERPRISE FUND		
General Engineering Services		\$ 5,000
Contracted HVAC Work		\$ 12,500
Contracted Outfall Inspection		\$ 1,500
Subtotal		\$ 19,000
STREET FUND		
General Engineering Services		\$ 1,000
JG - 3rd Ave. Sidewalk		\$ 3,000
JG - Hwy 30 - Phase 1		\$ 3,000
JG - EV Charging Station		\$ 5,000
Subtotal		\$ 12,000
STORMWATER FUND		
General Engineering Services		\$ 1,000
PARKS FUND		
Contracted Rock Creek Park Gate Equipment & Installation		\$ 20,000
	TOTAL GENERAL SERVICES	\$97,000

ategory	Hours Per Month	# Active Months	Total Annual Hours	Hourly Rate	Estimated Subtotal
ASK 1: Current Planning/Site Development Application Review					Cubicial
• • • • • • • • • • • • • • • • • • • •				****	
Review Site Development Permits General Land Use Questions	6.00 4.00	12.00 12.00	72.00 48.00	\$90.00 \$90.00	\$6,480.0 \$4,320.0
Land Use Review Processes (Type II & III)	7.00	12.00	84.00	\$90.00	\$7,560.
Misc Land Use Issues and Agency Responses	3.00	12.00	36.00	\$90.00	\$3,240.
Compliance issues and TMDL reporting	6	12	72	\$90.00	\$6,480.
Task 1: Current Planning Costs Total	Ţ.		,-		\$28,080.
ASK 2: Long Range Planning Activities					
Tree Protection Zoning Ordinance and Updates	3.00	4.00	12.00	\$90.00	\$1,080.
Zoning Ordinance Updates (Affordable Housing, spill over from short term	10.00	8.00	80.00	\$90.00	\$7,200.
Pursue DLCD/Statewide Planning/Comp Plan Update Grants	4.00	2.00	8.00	\$90.00	\$720.
Mosier Hub review	5.00	2.00	10.00	\$90.00	\$900.
Task 2: Long Range Planning Costs Total					\$9,900.
ASK 3: Grant Related Projects					
Natural Hazard Mitigation Plan	12.00	10.00	120.00	\$90.00	\$10,800.
Hwy 30 FLAP - Federal Acquisition Review and Coordination	2.00	2.00	4.00	\$90.00	\$360.
Water System Project	8	5	35	\$90.00	
Task 3: Grant Related Project Costs Total					\$11,160.
ASK 4: Administration and Communication with City Staff					
Monthly/Weekly Check-in with City Staff	3.00	12.00	36.00	\$90.00	\$3,240.
Task 4: Admin Costs Total					\$3,240.
ATERIALS					
Special production work including survey materials, oversized maps, etc (upon	request)				(reimbursed at co

\$52,380.00

ategory	Annual Hour Estimate	Hourly Rate	Estimated Subtotal
ieneral Legal Matters			
General legal inquiries and guidance, contracts and procurements, public meetings and records, local budget law, franchise matters, fees and charges, elections, code enforcement and abatement, attendance at meetings, drafting and review of legal instruments such as ordinances, resolutions, orders, and proclamations, application of municipal code, legal support for contractors	60.00	\$125.00	\$7,500.0
General Legal Matters Total Estimate			\$7,500.0
and Use Matters			
Land use legislation, attendance at public hearings, review of land use applications, guidance on procedure, findings, and decision	40.00	\$125.00	\$5,000.0
Land Use Matters Total Estimate			\$5,000.0
pecial Projects			
Joint Use Facility	50.00	\$125.00	\$3,000.0
Municipal Code Updates	20.00	\$125.00	\$1,500.0
Comprehensive Plan Update	15.00	\$125.00	\$1,875.0
Council Inquiry and Training	19.00	\$125.00	\$2,375.0
USDA Water System Update (See City Engineer's estimate for legal fees)			
Special Projects Total Estimate			\$8,750.0
pecialized Legal Expertise			
Land use appeals and litigation strategy	3.00	\$300.00	\$900.0
Other matters requiring legal expertise (e.g., Water Law, Natural Resources Law, Employment Law, Tax Law, Specialized Real Estate Transactions, other areas)	4.00	\$350.00	\$1,400.0
Specialized Legal Expertise Total Estimate			\$2,300.

A public meeting of the City of Mosier will be held on Wednesday, June 23rd, 2021 at 6:30 pm online at: https://us02web.zoom.us/j/89695027102?pwd=YVp6U2JqUTF1VUxGYTVHTWZtYWJaQT09

1-312-626-6799 Meeting ID: 896 9502 7102 Passcode: 782756

The purpose of this meeting is to discuss the budget for the fiscal year beginning July 1, 2021 as approved by the Mosier Budget Committee. A summary of the budget is presented below. A copy of the budget may be inspected or obtained at Mosier City Hall, by calling 541-490-7411. This budget is for an annual budget period. This budget was prepared on a

Contact: Colleen Coleman Telephone: (541) 490-9758 Email: colleen.coleman@cityofmosier.com

FINANC	FINANCIAL SUMMARY - RESOURCES										
TOTAL OF ALL FUNDS	Actual Amount	Adopted Budget	Approved Budget								
	2019-2020	This Year 220-21	Next Year 2021-2022								
Beginning Fund Balance/Net Working Capital	2,106,249	1,846,927	1,205,829								
Fees, Licenses, Permits, Fines, Assessments & Other Service Charges	640,245	678,300	1,099,000								
Federal, State and all Other Grants, Gifts, Allocations and Donations	1,295,340	721,511	3,655,462								
Revenue from Bonds and Other Debt	770,000	763,000	763,000								
Interfund Transfers / Internal Service Reimbursements	(549,000)										
All Other Resources Except Current Year Property Taxes											
Current Year Property Taxes Estimated to be Received	69,900	81,000	89,000								
Total Resources	4,332,734	4,090,738	6,812,291								

FINANCIAL SUMMARY - REQUIREMENTS BY OBJECT CLASSIFICATION										
Personnel Services	235,238	186,397	202,290							
Materials and Services	306,485	459,205	523,000							
Capital Outlay	3,215,290	1,557,149	2,687,000							
Debt Service	205,490	212,490	212,500							
Interfund Transfer from General Fund to Joint Use Facility Fund	(549,000)									
Contingencies	129,000	96,000	52,000							
Unappropriated Ending Balance and Reserved for Future Expenditure	790,231	1,579,497	3,134,701							
Total Requirements	4,332,734	4,090,738	6,812,291							

FINANCIAL SUMMARY - REQUIREMENTS AND	FULL-TIME EQUIVALENT EMPLOYEES (FTE) B	Y ORGANIZATIONAL UNIT OR	PROGRAM *
Name of Organizational Unit or Program FTE for that unit or program			
General	984,215	503,303	1,130,636
FTE	1.00	1.00	1.50
Water	1,963,289	1,887,984	1,918,522
FTE	0.75	0.50	0.25
Sewer	649,461	671,000	622,416
FTE	0.75	0.25	0.25
Streets	141,400	117,400	321,087
FTE	0.25	0.25	0.00
Stormwater	59,369	40,051	30,157
FTE	0	0.25	0.00
Joint Use Facility (Mosier Center) JUF Fund	1,084,000	871,000	2,789,473
FTE	0	0.25	0.50
InterFund Transfer from General to JUF Fund	(549,000)		
FTE	0	0	0
Total Requirements	4,332,734	4,090,738	6,812,291
Total FTE	2.75	2.5	2.5

STATEMENT OF CHANGES IN ACTIVITIES and SOURCES OF FINANCING *

1) Again this year, the City is the fiscal sponsor of the proposed Joint Use Facility "Mosier Center" which contributes to a large beginning fund balance. 2) Also, the City's water systems updgrate project, funded by USDA includes a new emergency source well, new eastside pump station and new telemetry and is shown as 55% loan and 45% grant in the appropriate categories above.

	Rate or Amount Imposed	Rate or Amount Imposed	Rate or Amount Approved
	2019-20	This Year 2020-21	Next Year 2021-22
Permanent Rate Levy (rate limit 1.4128 per \$1,000)	1.4128	1.4128	1.4128
Local Option Levy			
Levy For General Obligation Bonds			

STATEMENT OF INDEBTEDNESS			
LONG TERM DEBT	Estimated Debt Outstanding	Estimated Debt Authorized, But	
	on July 1.	Not Incurred on July 1	
General Obligation Bonds			
Other Bonds		\$763,000	
Other Borrowings	\$1,750,000	\$1,032,925	
Total	\$1,750,000	\$1,765,925	

^{*} If more space is needed to complete any section of this form, insert lines (rows) on this sheet. You may delete blank lines. 150-504-073-2 (Rev. 02-14)

CITY OF MOSIER small enough to make a difference

RESOLUTION #2021-08- ADOPTING THE BUDGET

BE IT RESOLVED that the City Council for the City of Mosier hereby adopts the Budget as approved by the Budget Committee for fiscal year 2021-2022 in the amount of \$6,812,291 now on file at the office of the City Manager.

RESOLUTION MAKING APPROPRIATIONS

BE IT RESOLVED that the amounts for the fiscal year beginning July 1, 2021, and for the purposes shown below, are hereby appropriated as follows:

*Administration – includes Personnel and Materials and Services for this Fund

General Fund		Streets Fund	
Administration*	\$265,350	Administration*	\$39412
Capital Outlay	\$292,000	Capital Outlay	\$265,000
Operating Contingency	\$20,000	Operating Contingency	\$2,000
Reserved for Future Expenditure	\$81,938	Reserved for Future Expenditure	\$14,675
Unappropriated Ending Balance	<u>\$25,130</u>	Unappropriated Ending Balance	<u>\$0</u>
Fund TOTAL	\$684,418	Fund TOTAL	\$78,566
Water Fund		Sewer Fund	
Administration*	\$158,964	Administration*	\$148,111
Capital Outlay	\$1,400,000	Capital Outlay	\$7,000
Debt Service	\$67,200	Debt Service	\$142,000
Operating Contingency	\$50,000	Operating Contingency	\$25,000
Reserved for Future Expenditure	\$125,500	Reserved for Future Expenditure	\$265,305
Unappropriated Ending Balance	<u>\$116,858</u>	Unappropriated Ending Balance	<u>\$35,000</u>
Fund TOTAL	\$1,918,522	Fund TOTAL	\$622,416
Stormwater SDC Fund			
Administration	\$1,000	<u>JUF</u>	
Capital Outlay	\$5,000	Administration*	\$72257
Operating Contingency	\$2,000	Capital Outlay	\$633000
Reserved for Future Expenditure	\$22,157	Debt Service	\$0
Unappropriated Ending Balance	<u>\$2,000</u>	Operating Contingency	\$5000
Fund TOTAL	\$30,157	Reserved for Future Expenditure	\$2072783
		Unappropriated Ending Balance	<u>\$6,163</u>
		Fund TOTAL	\$2,789,473
TOTAL APPROPRIATIONS			6,627,140
TOTAL APPROPRIATIONS			\$185,151
UNAPPROPRIATED ENDING FU	ND BALANCE	,	
TOTAL BUDGET			\$6,812,291

RESOLUTION LEVYING TAXES & CATEGORIZING LEVY

BE IT RESOLVED that the City Council for the City of Mosier hereby imposes the taxes provided for in the adopted budget at the rate of \$1.4128 per \$1,000 of assessed value for operations; and that these taxes are hereby imposed and categorized upon the assessed value of all taxable property within the district.

	General Government	Excluded from Limitation
Permanent Rate	\$1.4128/\$1,000	0
ADOPTED AND APPROF meeting on Wednesday the		of the City of Mosier at a regular
	Attest	:
Arlene Burns, Mayor		en Coleman, Budget Officer/City Mgr.



CITY COUNCIL MEETING

Wednesday May 19, 2021 6:30 P.M.

Please join our meeting online or by phone at the following link or phone number:

Join Zoom Meeting https://us02web.zoom.us/j/83039991674?pwd=REtyOFJzUWV3d0Y2ZWJjb0t5S25yZz09

Meeting ID: 830 3999 1674
Passcode: 971468
One tap mobile +12532158782,,83039991674#,,,,*971468# US (Tacoma)

Dial by your location +1 253 215 8782 US (Tacoma)

CITY COUNCIL EXECUTIVE SESSION 3:15 p.m. Tuesday, 5/11/21

under ORS 192.660(2)(e) – To conduct deliberations with persons designated by the governing body to negotiate real property transactions and ORS 192.660(2)(f) To consider information or records that are exempt by law from public inspection.

Mayor Burns calls to order 3:15
Witt Anderson
Peny Wallace
Jayme Bennett

Ron Wright

Laura Westmeyer

John Grim

Adjourn 3:40



CITY COUNCIL MEETING

Wednesday June 23, 2021 6:30 P.M.

Please join our meeting online or by phone at the following link or phone number:

Join Zoom Meeting https://us02web.zoom.us/j/83039991674?pwd=REtyOFJzUWV3d0Y2ZWJjb0t5S25yZz09

Meeting ID: 830 3999 1674
Passcode: 971468
One tap mobile +12532158782,,83039991674#,,,,*971468# US (Tacoma)

Dial by your location +1 253 215 8782 US (Tacoma)

PUBLIC MEETING MINUTES

May 12, 2021

3:30 PM ZOOM

Mayor Burns calls to order 3:30

Mayor Burns

Witt Anderson

Peny Wallace

Ron Wright

Colleen Coleman City Manager

Laura Westmeyer City Attorney

Jayme Bennett City Recorder

Vote to agree to amend the Site Restoration Agreement for the Union Pacific (UP) Settlement

Mayor Burns: For the record, Greg Valitchka texted to let the City Council know he is aligned with everything, he cannot call in for this meeting.

We went into executive session yesterday and discussed the amendment to the UP settlement and called this public meeting to discuss further and vote (or not) to accept the terms (or reject).

Any questions?

No questions.

Is the City of Mosier City Council ready to vote to accept the amendment to the UP settlement?

Witt Anderson moves to approve that the City Council accept the amendment to the site restoration agreement with UP, as previously discussed.

2nd: Peny Wallace

All in, motion passes no opposition 3:33

We will regroup as a City and review designs and think about the parking access, but likely a simplified version of the restoration with the vegetation remaining the priority. By managing it internally, we are removing Jacobs as project leads for efficiency and timeliness.

When Colleen returns from vacation, we will reach out and begin the process. This results in roughly 1m more for the Mosier Center, which is the priority of the community. This will help us get over the finish line on fundraising and encourages more state and federal participation.

Announcements:

Colleen Coleman spoke with Jacobs, UP is rebuilding the tire berm and we are going to put out to bid in the next month. They were asked to wait and first reach out to Fruit Growers prior to commencement of any work.

Mayor Burns spoke to Arthur at Wasco County regarding the large piece of road being undermined west of the bridge Eastbound to the tunnels, beyond Rock Creek Bridge.

Colleen Coleman will be on vacation for 2 weeks, and per the Charter for the City of Mosier this requires a Pro Tempore to avoid interruption of her time off.

Along the lines of the succession resolution – the City of Mosier continues to function, and daily affairs are not disrupted. City Attorney Laura Westmeyer prepared a resolution per the insurance requirements, not to exceed 21 days – authority of giving the duties to Jayme and allowing a \$5,000 spending limit, to take actions as the City Manager under the State of Emergency that is declared.

Mayor signs and City Recorder attests. Recommendation is the Mayor signs and Council President attests.

Ron Wright moves to approve 2021-07 Jayme Bennett Pro Tempore until June 2 (21 days)

2nd: Witt Anderson

All in favor, motion passes, no opposition 3:53

Meeting closes 3:55



CITY COUNCIL MEETING

Wednesday June 23, 2021 6:30 P.M.

Please join our meeting online or by phone at the following link or phone number:

Join Zoom Meeting https://us02web.zoom.us/j/83039991674?pwd=REtyOFJzUWV3d0Y2ZWJjb0t5S25yZz09

Meeting ID: 830 3999 1674
Passcode: 971468
One tap mobile +12532158782,,83039991674#,,,,*971468# US (Tacoma)

Dial by your location +1 253 215 8782 US (Tacoma)

PUBLIC MEETING MINUTES

June 09, 2021

Mayor Burns calls to order 6:30

Mayor Burns

Witt Anderson

Peny Wallace

Ron Wright

Greg Valitchka

Acasia Berry

Colleen Coleman City Manager

Jayme Bennett City Recorder

John Grim City Engineer

Additions or Corrections to the Agenda:

Addition: Financial update (waiting on Jayme to arrive to the mtg).

No business from the audience.

5/11 Executive Mtg Mins approval

Corrections on the minutes: Greg Valitchka was in attendance, marked absent.

Acacia: regarding the signature authority – it was oversight of your spending (to Jayme) as Pro Tempore not a spending authority.

Jayme explains the spending authority under the State of Emergency. City Council requests review of expenditures going forward. In the new budget year, we will produce a list of the expenditures and possibly revisit Colleen's spending authority so it can adhere to the budget rather than the \$5,000 limit. The services that are contracted are already rendered prior to payment, therefore the spending authority/payment is a moot point. Jayme is not on the accounts as a signer. Whatever the City Council decides is appropriate for a way forward, we will implement.

Acacia would like to also review our internal control policies and help with revisions and feedback if needed. Jayme also explains the roles and responsibilities have changed so much since the initial policies were created, that part of the audit will be producing new policies as corrective action.

Acasia Berry makes a motion to pass the minutes from 05/19 with the above-mentioned changes.

2nd: Ron Wright

All in, no opposition, motion passes 6:45

Approval of Exec Session Mins: Acasia would like to mention the minutes are limited to attendance, arrival, and departure times.

Jayme will revise the minutes to strike the discussion and show attendance, start and closing time.

Acasia would like these minutes moved to the next City Council Meeting for approval along with the May 12 Public Meeting Minutes.

John Grim has a letter from RH2 to the City and John Grim reviewing the bid selection for USDA project. USDA has reviewed and agrees with the recommendation for approval of selection. John Grim reviews the criteria and process for the council.

Questions:

Mayor Burns asks about the bathroom project at the WWTP – John Grim is first speaking with USDA, then will circle back.

Acasia inquires about the HVAC line-item amount. John Grim explains the quote process for the materials and supplies went in the site development portion of the bid.

Colleen also reminds Grim to keep an eye on change orders. A low bid can often result in change orders.

Witt Anderson moves that the City Council in their capacity as the Contract Review Board for Mosier, awards Phase I of the Water System Improvement Project to Odyssey, as outlined in RH2's letter.

2nd: Peny Wallace

All in, no opposition, motion passes 6:52

Jayme emails the spreadsheet to City Council to show the fund balance used to prepare the budget for FYE 2022-the QB file is split between the new bookkeeper and the City Hall. The information has not been updated, so all reporting is coordinated between Tammy and Jayme. The spreadsheet is not the new chart of accounts, and the dates are not accurately reflected.

The new FY 2022 will have quarterly financial reporting along with supplemental budgets. Supplemental budgets are very common and allow for more participation in projects for the City Council.

The spreadsheet does not reflect the items that require manual entry into Quickbooks via journal entries at the end of the fiscal year. Jayme will produce a budget performance document for the next meeting.

Mayor Burns also wants to encourage our subcommittees with all of their hard work to update council as they see fit or appropriate.

Ron Wright explains the process the STR committee is using – reviewed the survey process and approach. Greg Valitchka also spoke to the process, echoing Ron's words. Mayor Burns also suggested additional resources to be utilized (LOC).

Synopsis being evenly split between no regulation to regulation. Overwhelmingly, sense of community and small town feel was a priority across the board.

Mayor Burns thanks the subcommittee for their hard work.

Witt Anderson Update on Rock Creek Park:

Colleen received some input on the fee structure of the 50.00 park pass. Several people attended the Parks Committee meeting. Mostly local residents: Emily and Nate Stranz, Wilton (Martin?), Bonnie Fromm, Colleen Coleman, John Bloomster, Witt Anderson, Ron Right, Pete Wright, Amy, Tiffany Stranz

History lesson post 1996 flood, the work done by volunteers, the train derailment. Maintenance issues were brought up. Conversation around the spit and the maintenance – tabled until later.

Colleen reviewed the city's participation, and showed the map of the boundaries etc. Revenue was reviewed, which led to the 50.00 discussion, aversion to it by some. The committee will receive free passes, if they choose. Those that do not have the finances to pay to park can reach out to City Recorder at the City Hall 541-490-7411 jayme.bennett@cityofmosier.com

Jayme suggests the mechanism for financial hardship qualifications go through CAP as an objective third party.

This is just a committee that provides advice and recommendations, not a decision-making authority. Risks (tree maintenance, safety etc) were discussed and identified.

Deconflicting the issues with kiting and small children were discussed as well as access to Mosier Creek for other park users.

Jayme mentions the school children are a large population of park users.

Mayor Burns also comments on the school children using the park and being grateful to learn that they are doing outdoor classes there. She wants to ensure the school is considered with our efforts on the parks committee. Also wants to note the bathroom solution at the WWTP could really be a good one, as we are able to provide the amenity, we have not abandoned it.

Colleen wants to also propose solutions and drawings, rather than an open concept for feedback. This will assist folks with being caught up on the process in the past, and how we got to where we are.

River float day proposed: everyone is open to the concept, the date will be discussed and decided at the next meeting. This is a social event, not discussing or deciding on city matters. This is an opportunity to team build and connect with nature and celebrate.

Adjourn 8:05